### STATE OF NEW JERSEY

OF THE STATE OF TH

**Office of Emergency Telecommunications Services** 

# Introduction to the New Jersey 9-1-1 Network

Training Guide





NEW JERSEY OFFICE OF EMERGENCY TELECOMMUNICATIONS SERVICES

### Introduction to the New Jersey 9-1-1 Network Training Guide

Office of Emergency Telecommunications Service PO Box 212 Trenton, NJ 08625 Phone: 609-777-3950 Fax: 609-777-3972 www.nj.gov/911

Issue Date 1/1/2021





### **Table of Contents**

Introd	duction:	1
Train	ing Objectives	1
Instru	uctional Method	2
	About the "Picture" Icons	2
Histo	rical Overview	3
	Worldwide	3
	United States	3
	New Jersey	3
Bene	fits of 9-1-1	4
	Benefits to the Public	4
	Benefits to the Emergency Service Responders	4
	Benefits to Telecommunicators	4
New	Jersey's 9-1-1 Organizational Structure	5
	State Level	5
	Telephone Companies	5
	9-1-1 Equipment Vendors	7
	County Government	7
	Municipal Government	7
	Public Safety Answering Points (PSAPs)	7
	Public Safety Dispatch Points (PSDPs)	7

Diffe	rences between Basic and Enhanced 9-1-1	8
	Features	8
	Wireline Call Routing	8
	Wireless Call Routing	10
	VoIP Call Routing	10
	Text to 9-1-1 Routing	11
Wire	eless 9-1-1	12
	Phase 0	12
	Phase 1	12
	Phase 2	13
VolF	<sup>9</sup> 9-1-1	14
	Stationary VoIP	15
	Nomadic VoIP	15
	Mobile VoIP	16
New	Jersey's Enhanced 9-1-1 System – Special Features .	17
	Selective Transfers	17
	Fixed Transfers	17
	PSAP to PSAP Transfers	18
	Alternate Routing	18
PSA	P and PSDP Equipment and Operational Standards	18
	Required Call Taker Position Equipment	18
	Required PSAP Equipment	19

F	Recommended PSAP Equipment	19
F	PSAP Staffing Standards	20
F	PSAP Operations	20
Readir	ng the ALI Monitor	23
V	Wire line ALI Screen	23
V	Wire line ANI/ALI Error Message Screens	26
V	Wire line ALI Screen, Special Circumstances	28
V	Wireless ALI Screens:	29
V	Wireless Default Screens:	29
١	VoIP ALI Screens	34
V	Wireless/VoIP ALI Screens Combinations	40
Wirele	ss over Wi-Fi	43
Text to	9-1-1	44
I	mplementation of Text to 9-1-1 Service in New Jersey	44
F	Routing Text to 9-1-1	45
٦	Types of Service	45
F	PSAPs Using TDD/TTY	46
F	PSAPs Using GEM911	48
Next G	Generation 9-1-1	49
Glossa	ary of Basic Telecommunications Terms and Acronyms	50
ALI Sc	creen Warning Messages	58
V	Wire Line ALI Screen Warning Messages	58

	Wireless ALI Screen Warning Messages	60
	VoIP ALI Screen Warning Messages	60
Attacl	hment 1	61
	New Jersey PSAP Inquiry Form and Instructions	61
Attacl	hment 2	63
	SAMPLE ALI SCREENS	63

### Table of Figures

Figure 1: Basic 9-1-1 call processing	
Figure 2: Enhanced 9-1-1 call processing	
Figure 3.Basic and Enhanced 9-1-1 call routing: With Basic 9-1-1 all telephones connected to the central office are routed	(
Town A PSAP, with Enhanced 9-1-1 the calls are selectively routed based upon the address registered for the	to
telephone service.	(
Figure 4 Showing location of caller and location of cell tower receiving 9-1-1 call	
Figure 5. Evolution of wireless telephones	
Figure 6. Phase 1 wireless ALI Screen for calls capable of Phase 2 service	
Figure 7: Phase 2 wireless screen	
Figure 8: Diagram of Phase 2 wireless 9-1-1 call routing	
Figure 9: static VoIP ALI screen	
Figure 10: nomadic VoIP ALI screen	
Figure 11: sample wireline ALI screen	
Figure 12 sample NO RECORD FOUND ALI screen	
Figure 13 sample ANI failure	
Figure 14 sample shoes 9-1-1 call transferred into network from outside of the state.	
Figure 15: sample Wireless default ALI screen	
Figure 16: sample Wireless Phase I ALI screen	3
Figure 17: sample Wireless Phase II ALI screen	
Figure 18: Uncertainty and Confidence factors	
Figure 19: Wireless Phase 2 capable ALI screen with caution message	
Figure 20: sample Stationary VoIP ALI Screen	
Figure 21: sample Nomadic VoIP Service Default ALI Screen	
Figure 22: sample Nomadic VoIP call with subscriber ALI	
Figure 23: sample Nomadic VoIP ALI Warning Message	
Figure 24: sample 3rd PART CONFERENCE ALI Warning Message	
Figure 25: sample Wireless/VoIP ALI screen vehicle telemetry provider	
Figure 26 9-1-1 call made for a cell phone using an APP that appears as a VoIP call.	
Figure 27: sample Wireless/VoIP miniature cell site	
Figure 28 Sample ALI Screen for wireless over Wi-Fi	
Figure 29: sample map for routing Text to 9-1-1	
Figure 30: sample Text to 9-1-1 using TDD/TTY over existing 9-1-1 lines	40
Figure 31: sample ALI screens of Text to 9-1-1 using TDD/TTY on existing 9-1-1 lines	40
Figure 32: sample log of Text to 9-1-1 using TDD/TTY on existing 9-1-1 lines	4
Figure 33: sample Text to 9-1-1 using internet based GEM 911	48
Figure 34: Sample wireline phone service	63
Figure 35: Sample from a PBX phone over wireline service. Displays only the main address of the customer not the actual	
location. Caller may be in another building in another location other than the one shown. Business VoIP service	e
may work the same if not properly set UP	63
Figure 36: Wireless service showing Phase I information	63
Figure 37: Wireless service showing Phase I information	
Figure 38: Wireless service showing Phase I information.	
Figure 39: Wireless service showing Phase I information	
Figure 40: Call transferred into the New Jersey 9-1-1 network by OnStar using VoIP	64
Figure 41: Call being transferred into the New Jersey 9-1-1 network from outside of the state	
Figure 42: VoIP call requiring "rebid" to obtain address and customer information.	
Figure 43: VoIP call to 9-1-1	
Figure 44: Text to 9-1-1 sent to a PSAP using TDD/TTY for receiving text messages	
Figure 45: Wireless service using an AT&T Micro Cell. A cell phone connects to the device in the residence and the 9-1-1 i	
sent over the internet to the PSAP.	64
Figure 46: Wireless service using a Verizon network extender. A cell phone connects to a device in the residence and the 9-	-1-1
is sent over the internet to the PSAP.	
Figure 47: Text to 9-1-1 sent to a PSAP using TDD/TTY for receiving text messages	
Figure 48: Wireless call to 9-1-1 made using "SOS 911 HAVEN" app.	64

### Introduction:

This training guide will provide those who work within emergency 9-1-1 answering and dispatch points an understanding of the technical and operational components of New Jersey's Enhanced 9-1-1 System. The student will learn how to correctly interpret information delivered to the PSAP by the 9-1-1 network and the actions or cautions associated with that information. The student will learn the expected performance standards for PSAP personnel and the importance of maintaining those standards.

### **Training Objectives**

Upon completion of this block of instruction, the student will achieve and demonstrate the following objectives in accordance with the information presented.

- 1. Trace the legislative and operational developments that led to New Jersey's statewide 9-1-1 system.
- 2. List the benefits of enhanced 9-1-1 service.
- 3. Describe the organizational structure of 9-1-1 in New Jersey.
- 4. Identify the difference between Basic 9-1-1 and Enhanced 9-1-1.
- 5. Compare the differences between wireless call routing and wire line call routing.
- 6. Identify the special features of New Jersey's 9-1-1 system.
- 7. List the standards and regulations pertaining to PSAP and PSDP operations.
- 8. Demonstrate the ability to use the information presented on the ALI Monitor.

### **Instructional Method**

This unit will be presented through lecture, discussion and class group activities. Student participation is essential to a meaningful learning experience. The Public Safety Telecommunicator (PST) has an active role in public safety; skills developed during this training session will be invaluable in ensuring a successful and rewarding career as a PST.

### ICON KEY ☐ File for future reference ☐ Test your knowledge ☐ Discussion point ☐ Unit Objective

### About the "Picture" Icons

Throughout this text you will see icons that will alert you to specific actions pertaining to the information provided.

### 9-1-1 Time Line

1937 Use of easy to remember 999 initiated in Great Britain

1957 International Association of Fire Chiefs lobby for a single number to be used for reporting fires

1968 AT&T reserved the digits 9-1-1 for emergency phone service 1st 9-1-1 call in the United State made in Haleyville, AL

1972 First 9-1-1 service in New Jersey begins in Atlantic City

1973
Federal
Emergency
Medical
Services Act
makes 9-1-1
planning a
condition for
agencies
applying for
grants

1996 FCC requires wireless carriers to provide enhanced 9-1-1 service for wireless 9-1-1 callers

2016 Text to 9-1-1 implemented in New Jersey

### **Historical Overview**

### Worldwide

As early as 1937 countries began to designate a number that was easy to remember and dial for access to emergency services.



### **□Objective 1:**

Trace the legislative and operational developments that led to New Jersey's statewide 9-1-1 system.

### **United States**

The establishment of a universal emergency services access number took several years. Congress first investigated this concept in 1958; it wasn't until 1968 that the first 9-1-1 call was made in Haleyville, Alabama.

### **New Jersey**

Atlantic City is credited as the first municipality to provide 9-1-1 service in New Jersey. This service began in 1972. In 1976, a New Jersey Legislature study commission recommended that municipalities provide access to emergency services through 9-1-1. The first countywide 9-1-1 system was established in Hunterdon County in 1977.

The Statewide Police Emergency Network performed an assessment of all New Jersey police telecommunications systems in 1977. This task force recommended "the State of New Jersey, in accordance with national policy encourages the implementation of 9-1-1 throughout the state." New Jersey's initial 9-1-1 legislation was drafted in 1984 by the APCO Atlantic Chapter's Ad Hoc New Jersey 9-1-1 Committee. As a result of this committee's work, the Emergency Response System Study Commission was created in 1986. This committee's report was the basis for the New Jersey State 9-1-1 Law (P.L.1989,c3 NJSA 52:17c-1 et seq.) passed in 1989. This statute required the implementation of a statewide-enhanced 9-1-1 system and created the New Jersey 9-1-1 Commission and Office of Emergency Telecommunications Services (OETS). Under the authority of this law, Administrative Regulations (N.J.A.C.17:24) were issued. These regulations specify the technical and operational requirements and standards for all components of the New Jersey's statewide 9-1-1 enhanced emergency telephone system.



What factors would influence the number chosen as an emergency service number?

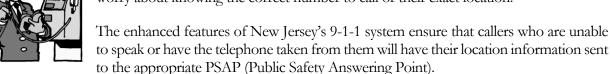
### Benefits of 9-1-1

### Objective 2: List the benefits of 9-1-1 service.

### **Benefits to the Public**

The primary benefit to the public is the speed and convenience with which 9-

1-1 can be dialed. People no longer need to remember several different ten-digit telephone numbers to reach emergency response agencies. The number to reach emergency services remains the same regardless of where in New Jersey you are and which service is required. In an emergency away from home callers no longer have to worry about knowing the correct number to call or their exact location.



Callers do not have to decide the most appropriate agency to call in an emergency. All emergency services are accessible through 9-1-1.

9-1-1 can be dialed as a free call from any coin operated telephone. The 9-1-1 regulations require all vendors to allow these calls to be passed to the 9-1-1 network without cost to the caller.

### **Benefits to the Emergency Service Responders**

One of the primary benefits to emergency responders is that location information is delivered with the caller. This allows the call-taker to quickly verify the location of the event and initiate appropriate dispatch actions. Confusion due to sound alike street names is reduced and responders avoid the frustration of erroneous location information.

Another benefit to responders is that units can be dispatched to aid callers even if the connection is lost after the call is delivered to the PSAP. Assistance can be provided even if the caller loses consciousness or if the telephone line is cut.

Information captured on the printer or by the equipment's memory further documents information received which may aid in follow-up investigations or enforcement action. This may be especially useful in reducing false alarms.

### **Benefits to Telecommunicators**



The telecommunicator is aided in several ways by the enhanced 9-1-1 system. The selective transfer keys (F1- Police, F2-Fire and F3-EMS) provide rapid access to dispatch points and other PSAPs.

The initial information gathering phase of the call is expedited because the telephone number and location information are delivered with the call. Verification of the information presented on the ALI (Automatic Location

Identification) and ANI (Automatic Number Identification) displays is much quicker than fully interrogating each caller to determine the information.

### Objective 3:

Describe the organizational structure of New Jersey's 9-

### **New Jersey's 9-1-1 Organizational Structure**

### **State Level**



The New Jersey Public Safety Communications Commission (formerly the 9-1-1 Commission) is composed of representatives from all areas of the public safety community and representatives from the telephone companies in New Jersey. The primary function of the Public Safety Communications Commission is to aid the Office of Emergency Telecommunications Services in the planning, design and implementation of the statewide 9-1-1 system. The Commission is a source of

information and support for OETS in areas such as training, public education, technical developments and PSAP standards.

The Office of Emergency Telecommunications Services (OETS) was established through the passage of the state 9-1-1 Act. OETS has several areas of responsibility:

- Establishment and maintenance of a State 9-1-1 Plan. This plan includes configurations and requirements for the enhanced 9-1-1 network. It also defines the role and responsibilities of the counties and municipalities of the State. Finally, it sets the technical and operational standards for the establishment of Public Safety Answering Points (PSAPs).
- OETS must perform inspections to ensure that PSAPs meet the established technical and operational standards prior to allowing that facility to become active on the 9-1-1 network. The OETS staff may also perform periodic audits to ensure that the initial standards are being maintained.
- OETS assists in the coordination of telecommunicator training programs and develops public education programs to increase public awareness on issues concerning the enhanced 9-1-1 system.
- The office must keep abreast of new technologies and address their impact upon the existing enhanced 9-1-1 system.

### **Telephone Companies**



During the initial implementation of 9-1-1 in New Jersey there were only three companies providing telephone service: Bell Atlantic, Sprint telephone, and Warwick Valley Telephone. Due to regulatory changes resulting from the Federal Telecommunications Act of 1996, many other telephone companies began providing service in New Jersey in 1997. The New Jersey 9-1-1 Act requires that all telephone companies providing service in the State provide enhanced 9-1-1 access to their customers.

Verizon has been contracted by the State to perform several functions. Verizon is responsible for monitoring the 9-1-1 network and giving priority to the 9-1-1 traffic flow. There are three groups within Verizon that serve the 9-1-1 system:

1. 9-1-1 Service Management: This is the customer support group that worked with OETS during the implementation period, overseeing the installation of the appropriate PSAP trunks, the ESN programming and the network training at all PSAPs and PSDPs with enhanced equipment. This group continues to be the point of contact for OET staff on matters of changes in the PSAP configuration and network changes. This group also coordinates the installation of 9-1-1 telephone equipment purchased from Verizon.



- 2. 9-1-1 Customer Care Center (formerly 9-1-1 Control Center): The Customer Care Center (CCC) serves as a central point of contact for all PSAP trouble reports through the toll free number 800-773-7911. The 9-1-1 CCC is also responsible for all expeditious repair of any other 9-1-1 network components.
- 3. Database Management Center (DMC): The staff at the DMC is responsible for maintaining the Verizon ALI database. There are several sources of information for this database:
  - a. All Verizon service orders received are entered into the Service Order Processor. These orders are reviewed to see if they affect the 9-1-1 database. Some orders, such as call waiting service, do not impact on the 9-1-1 database and are discarded. Others, such as address changes, subscriber information corrections or new installations are processed and forwarded to the database computers.
  - b. Input is also received from other telephone companies through their order processing procedures.
  - c. A third source of information is through the 565 municipal 9-1-1 coordinators who update the municipal data when new streets or address ranges are added.
  - d. Errors may be found by Public Safety Telecommunicators (PSTs) when callers dial 9-1-1 and the data on the ALI screen is incorrect. These errors must be reported to the telephone company [local exchange company (LEC)] from which the subscriber receives service. The form used to report errors is the New Jersey 9-1-1 PSAP Inquiry Form. [See Attachment 1 for a sample of this form.]

Pay Telephone Companies: The 9-1-1 Administrative Code requires that all pay telephone vendors in the State of New Jersey to provide dial tone first capability that will allow a caller to dial 9-1-1, be transferred as necessary, and complete a 9-1-1 call without first inserting a coin or other device. Additional ALI information is provided on some pay telephones. A detailed list of the abbreviations used in identifying pay telephone locations is found in attachment 2.

Wireless Carriers: Wireless service providers must inform OETS as to the location of all cell towers and any changes or new installations. OETS staff is responsible for examining the site's coverage area and determining the appropriate PSAP to direct 9-1-1 calls from that site.

Voice over Internet Protocol (VoIP) Providers: The level of 9-1-1 service available through these providers varies depending upon the company. Some VoIP providers are able to provide enhanced 9-1-1 service with ALI and ANI information. Other companies are still striving to meet this level of service. Calls from customers of these companies will be routed to a PSAP with a "shell record" which only displays the fact that the call is from a VoIP phone and generic ALI for the municipality where the service is registered.



### 9-1-1 Equipment Vendors



The 9-1-1 Administrative Code stipulates that manufacturers and suppliers of equipment proposed for connection to the 9-1-1 network must receive approval from OETS. OETS ensures that the equipment is capable of performing that function and will not present a danger to the integrity of the 9-1-1 system.

### **County Government**

The 9-1-1 Act requires that the governing body of each county appoint a County 9-1-1 Coordinator whose responsibilities include:

- Coordination of 9-1-1 activities within the county, in accordance with the 9-1-1 Act and standards set by OETS.
- Meet with representatives of the county, municipalities and local public safety agencies to formulate and maintain the county 9-1-1 plan.
- Work with representatives from municipalities and the telephone companies to maintain the 9-1-1 Master Street Address Guide (MSAG).

### **Municipal Government**

The municipal 9-1-1 coordinator serves as a local point of contact for concerns regarding 9-1-1 service in the municipal jurisdiction. Areas of responsibility include:

- Provide the data required to maintain the MSAG.
- Maintain the municipal 9-1-1 plan, indicating the nature of the municipality's participation and updates to the plan as needed due to local changes.
- Serve as a point of contact on 9-1-1 matters for state, county or local representatives.

### **Public Safety Answering Points (PSAPs)**



Public Safety Answering Points are the locations where 9-1-1 calls are directed by the state 9-1-1 network. A PSAP may be operated on a county, regional or municipal basis. The management of the PSAP is a matter of local decision. The staffing of call-taker and dispatcher positions within the PSAP falls under the purview of the 9-1-1 Administrative Regulations.

### **Public Safety Dispatch Points (PSDPs)**



PSDPs are also known as secondary PSAPs. Calls may be transferred to a PSDP from a PSAP for dispatch of police, fire or EMS services. As with primary PSAPs, they may be operated on a county, regional or municipal basis and the management of the facility is a matter of local decision. The 9-1-1 Administrative Regulations state that each PSDP must be staffed with the number of dispatchers necessary to comply with the dispatch performance standards established by the

governing agency. Additionally the regulations require that the PSDP be equipped with sufficient telephone lines to allow the PSDP to answer 90 percent of the PSAP transfers within ten seconds during the busiest hour. The telephone equipment at a PSDP may be enhanced 9-1-1 equipment or regular telephone equipment. Training requirements for PSDPs vary:

At police and fire PSDPs the regulations state that the staff may either be trained in the specific service they will dispatch by the local governing agency or certified by OETS at the level required for PSAP staff.

PSDPs that serve as the Emergency Medical Dispatch (EMD) provider for a PSAP must have a staff that is EMD certified as required by the regulations.

### Objective 4:

Identify the difference between basic 9-1-1 and enhanced 9-1-1.

### **Differences between Basic and Enhanced 9-1-1**

### **Features**

Basic 9-1-1 is an emergency telephone system that automatically connects 9-1-

Information (ALI).



Figure 1: Basic 9-1-1 call processing

Enhanced 9-1-1 service delivers calls to the appropriate Public Safety Answering Point with both ANI and ALI. These features expedite the initial caller interrogation by providing the call-taker with the telephone number and location of the

1 callers to a designated answering point. Basic 9-1-1 may or may not provide Automatic Number Identification (ANI) and/or Automatic Location

with the telephone number and location of the caller when the caller is using a traditional wire line phone. There are some differences when the call is from a wireless or Voice over Internet Protocol (VoIP) phone. These differences will be further examined later in this unit.

## 9-1-1 Caller Phone Lines Phone Number ALI Caller Location and Recommended PSAP MSAG Master Street Address Guide ALI Database

Figure 2: Enhanced 9-1-1 call processing

### **Wireline Call Routing**

With basic 9-1-1, all calls made within the service area of a telephone company central office must be routed to the same Public Safety Answering Point (PSAP). A major problem with this system was that central office coverage areas rarely match those of the PSAP jurisdictional boundaries. The caller would not always be directed to the PSAP primarily responsible for service in that area, sometimes requiring multiple transfers.



Enhanced 9-1-1 calls are directed to the correct PSAP, based on the address associated with the subscriber's telephone number, regardless of central office boundaries. This process is known as selective routing. In New Jersey, PSAP coverage areas have been mapped to indicate municipal boundaries, street names and address ranges and specific police, fire and emergency medical agencies servicing that area. These unique areas are

known as Emergency Service Zones ESZ) to which an Emergency Service Number (ESN) is assigned.

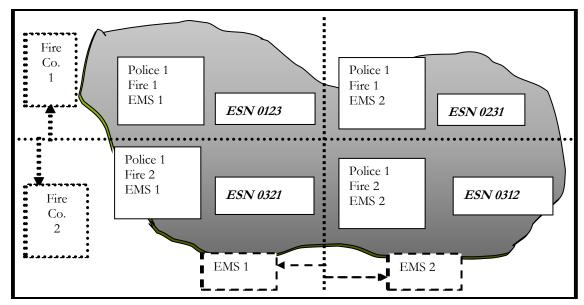


Figure 3 Sample MSAG Map

When an enhanced 9-1-1 call is made, the call goes to the local central office (CO) where it is recognized as an emergency call. The CO passes the call over special lines to a central office telephone switch known as a 9-1-1 tandem. The 9-1-1 tandem performs several functions in order to process the 9-1-1 call:

- 1. It queries a database to determine the correct PSAP to serve the area where the telephone service is registered.
- 2. It transmits the call and information over special telephone lines to the correct PSAP.

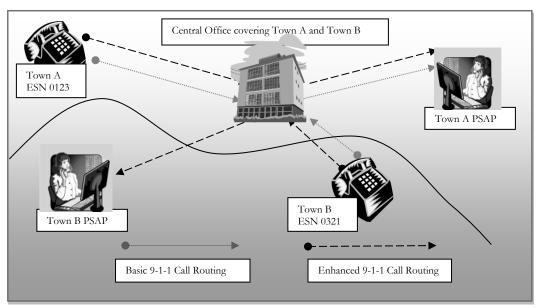


Figure 4.Basic and Enhanced 9-1-1 call routing: With Basic 9-1-1 all telephones connected to the central office are routed to Town A PSAP, with Enhanced 9-1-1 the calls are selectively routed based upon the address registered for the telephone service.

There are some scenarios that could prevent a 9-1-1 caller from reaching the PSAP:

- 1. If the caller is unable to get a dial tone because the telephone is out of service9-1-1 cannot be dialed.
- 2. The lines to the central office are out of service 9-1-1 cannot be dialed.
- 3. If the CO is isolated from the rest of the telephone system due to catastrophic failure, it may be unable to pass the call out to the

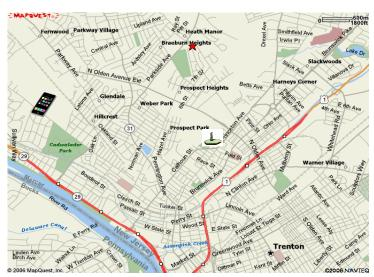


Figure 5 Showing location of caller and location of cell tower receiving 9-1-1 call.

9-1-1 network. Every attempt has been made to ensure that trunking to and from the Central Offices is diversely routed to avoid such failures.

While basic 9-1-1 was a great improvement over the previous method of having several seven or ten digit numbers to dial for emergency services in each jurisdiction, it is clear that development of enhanced 9-1-1 brought about even greater improvement in emergency response agency access. Callers now had one three digit number to call and the PSTs have call back and location information provided.

### **Wireless Call Routing**

9-1-1 calls from cell phones are routed based on the cell tower receiving the call not the location of the phone making the call. For this reason routing is difficult and may not be received by the correct PSAP.

The ALI screen will provide an estimate of where the caller is in the form of latitude and longitude on line 8. The Class of Service on line 9 will indicate if the latitude and longitude are the tower location or the caller's estimated location.

The PSAP can verify the location by asking the caller where they are and comparing that to the location provided on the ALI screen.

### **VoIP Call Routing**

9-1-1 calls made over a VoIP network are be routed in different ways. One uses the same method as the wireline call using the MSAG. This is usually used with customers whose service remains in one place referred to as "static".

VoIP customers who can take their service with them and connect to any internet source may be routed by their location. This is referred to as "nomadic". The customer provides the address to the VoIP service who then obtain the latitude and longitude of that address from a commercial source. They then determine the municipality where that latitude and longitude are and use it to route to the PSAP who services that municipality. This method is becoming more popular with all VoIP services and is being used for the "static" customers also.

### **Text to 9-1-1 Routing**

Text to 9-1-1 messages are routed similarly to wireless calls. Some by the cell tower receiving the message and some by the device location.

If the message is received over the existing 9-1-1 network using TDD/TTY the ALI screen will offer a latitude and longitude like a wireless call but not the address of the cell tower. The text message will also offer an estimated latitude and longitude which may differ from the location on the ALI screen.

### Wireless 9-1-1

Objective 5:

wire line 9-1-1.

Compare the differences

between wireless 9-1-1 and

## **Evolution** of the Cell Phone 1973 - 2010

Figure 6. Evolution of wireless telephones

### Phase 0

At the time that enhanced 9-1-1 service was initially being implemented, the impact of wireless callers dialing 9-1-1 was not an issue. At that time, cell phones were bulky, very expensive and had limited coverage. For these

reasons, there were very few users and they mainly used them for business purposes. In New Jersey it was decided that 9-1-1 calls made from cell phones would be directed to State Police PSAPs. There was logic to this decision since most of the calls were made from highways where the State Police had jurisdiction and because they had the resources to transfer calls to the appropriate PSAP when necessary. Initially this system worked because there were so few of these calls and the calls were often from areas of the State Police jurisdiction.

There were many problems with early wireless 9-1-1 calls in other parts of the county as well as in New Jersey. In some cases callers would get a message that 9-1-1 was not available in the area from which they were calling. The biggest problem for those who did get through to a PSAP was that the caller's location and telephone number were not transmitted to the PSAP. This stage of wireless 9-1-1 is referred to as Phase 0. Location is the most vital information for any 9-1-1 call. Quite often calls were received in PSAPs a great distance from the location of the emergency. Many callers had no idea where they were. They might be disoriented due to the emergency or they may not have been familiar with the area. This would cause a delay in the emergency response as the telecommunicator and emergency responders attempted to locate the event. If a caller hung up or the call was disconnected there was usually no way to call them back. The telecommunicator needed a roaming access number in addition to the caller's number to reach the caller and this information was not sent with the call.

During the period that wireless 9-1-1 was being received in Phase 0, wireless technology continued to advance and the number of users grew. The Cellular Telephone Industry Association reports that in the United States there were 340,213 cellular subscribers in 1985, over the next ten years this number increased almost hundredfold to 33,785,661. With this increase in users, came many more calls from these devices to 9-1-1 centers. The problems caused by a lack of enhanced information such as location and calling party's numbers became more apparent. In response to complaints from the public safety community and the public, the FCC issued an order in 1996 (FCC Report and Order 96-264) requiring that the cellular telephone industry provide enhanced 9-1-1 service to their subscribers. The enhancements were to take place in two stages known as Phase 1 and Phase 2.

### Phase 1

Phase 1 was the first step toward enhanced 9-1-1 service for callers using wireless devices. It required that callers be directed to the most appropriate PSAP for the area

where the call was processed and that the callers' wireless telephone number and the location of the cell tower processing the call be sent with the call to the PSAP ALI screen. This step addressed the problem of callers not receiving any 9-1-1 service and the lack of a call back number but still did not provide accurate location information. The location of the cell tower processing the call is of little help in finding a caller

since the cell tower could be several miles from the point where the call is being made. Calls may still be received with Phase 1 information for several reasons. If there is a problem in determining or transmitting the location data to the PSAP the call will be delivered to the PSAP with Phase 1 information. The call taker is alerted to this situation by ALI screens and the actions required based upon the information provided will be covered later in this unit.

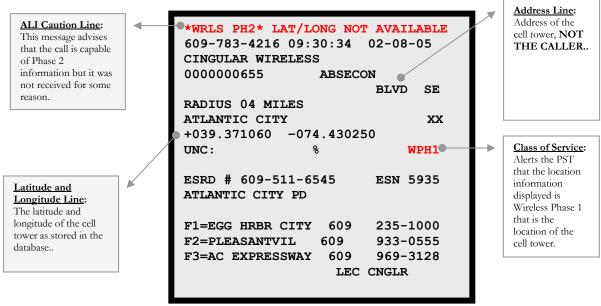


Figure 7. Phase 1 wireless ALI Screen for calls capable of Phase 2 service

### Phase 2

The implementation of wireless Phase 2 service marked the beginning of truly enhanced 9-1-1 service for callers using wireless devices. The FCC Order required that in addition to the Phase 1 information, the location of the caller be delivered in the form of a latitude and longitude with a certain degree of accuracy. Depending on the location technology used, the accuracy is required to be within 150 to 300 meters of the actual location for 97% of the calls.

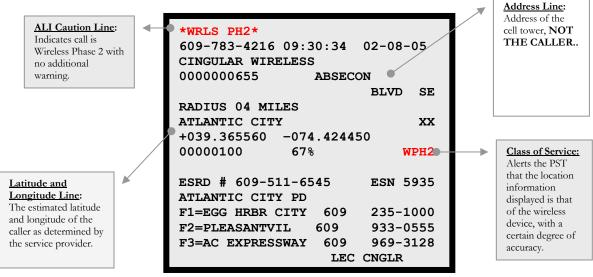


Figure 8: Phase 2 wireless screen

In order to deliver the wireless location information modifications had to be made to the wireless and 9-1-1 networks. Figure 7 is a diagram showing how wireless 9-1-1 calls and the data associated with them flow. In comparison to wire line calls, there are several extra components in the routing of wireless calls. For wire line calls the telephone is always in the same location so the information is maintained in a database. In Figure 7 the right side of the diagram is basically the components involved in the delivery of wire line calls. The left side of the diagram illustrates the additional technology involved in the delivery of wireless 9-1-1 calls.

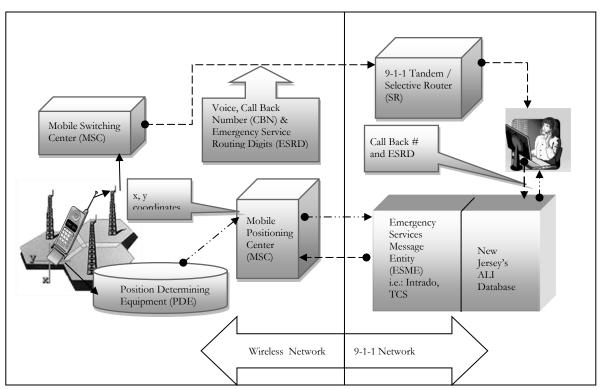


Figure 9: Diagram of Phase 2 wireless 9-1-1 call routing

### **VoIP 9-1-1**

### □Objective 6:

Compare the differences between wire line 9-1-1, wire line 9-1-1 and VoIP 9-1-1.

Voice over Internet Protocol (VoIP) telephone service is the newest telecommunications technology to impact on 9-1-1 service. There are three types of VoIP service:

- Stationary: Users with this type of VoIP connection the users cannot move their phone service. The location of the VoIP phone does not change.
- Nomadic: This type of service allows the user to take their phone service with them where ever they have a broadband connection they can plug into. The location of the VoIP phone can change from call to call but not during a call.
- Mobile: The subscriber to this service connects to the Internet by means of a Wi-Fi or other technology that allows the user to travel during the call. The location of the VoIP phone can change during the call.



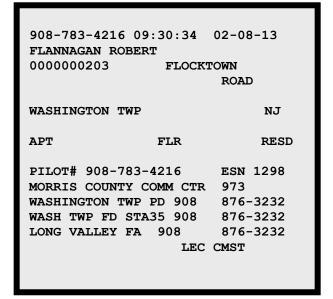
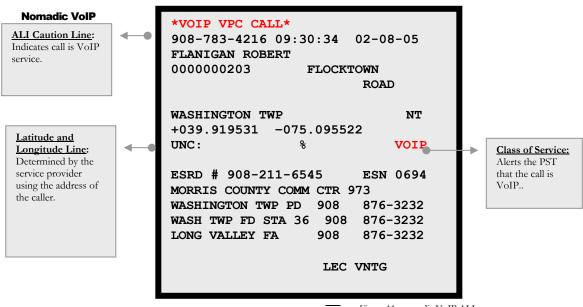


Figure 10: static VoIP ALI screen

The ALI screens for stationary VoIP services look the same as those for wire line services.

The only indication that this call is not from a traditional wire line service provider is the name of the local exchange carrier (LEC) on line 16. The records for these subscribers reside in the same database as the wire line records.

To allow the implementation of VoIP service in New Jersey, a default ALI screen has been created for each municipality (Figure 17). If a VoIP provider does not have a database prepared, a default ESNs can be used to direct the call to the primary PSAP for the municipality where the service is registered. This ESN can also be used if the VoIP provider's database is in place but experiences some type of failure. The information on the ALI display only provides information regarding the municipality where the service is registered and an alert that this is a VoIP call.





ALI records for nomadic VoIP customers do not reside in the standard State of New Jersey 9-1-1 database maintained by Verizon. They are maintained by separate entities known as VoIP Positioning Centers (VPCs) and they provide Dynamic Automatic Location Information (DALI). It is the VoIP customer's responsibility to provide the VoIP service provider with the information regarding where the service is to be used

and to update that information whenever it is moved. This information is then stored by the VPC providing the database service. It is not unusual for a VoIP customer to move or travel and forget to update their location information. This has resulted in 9-1-1 calls being delivered to New Jersey PSAPs from other states or foreign countries. It is always important to verify the actual location of an emergency and never to rely solely on the data supplied on the screen.

To process a 9-1-1 call through a VPC, the provider assigns a number known as an Emergency Service Query Key (ESQK). A generic MSAG with these ESQK assignments has been created to facilitate the routing of the DALI records associated with VoIP 9-1-1 calls to the correct PSAP. The ESQK appears on line 11 on the ALI screen but is labeled ESRD. The ESQK appears to be a telephone number but if dialed it would simply route back to the PSAP. There are other differences between the VoIP ALI screen and the wire line or wireless screen. Line 1 sends a caution message that this is a VoIP call and that the ALI is based on the information provided through the VPC. The subscriber's name and address are displayed as they are on wire line ALI screens but the field for the state on line 7 may display "NT" instead of "NJ".

A latitude and longitude for the street address displayed is entered on line 8. The VoIP provider obtains this information by sending the address given by the caller to service that will provide the latitude and longitude of the address. This will then be plotted on a map to determine which municipality the address is located in and routed to the PSAP for that municipality using the default ESN.

Each of this type of VoIP provider maintains its own MSAG, separate from the existing landline MSAG. The VoIP MSAG is linked, by municipality, to a default ESN for each municipality. The name and address displayed on the ALI screen is maintained and provided by the VoIP provider's data service.

Some VoIP providers are using a combination of traditional wireline MSAG routing and geographic coordinates.

### **Mobile VolP**

Mobile VoIP can incorporate wireless phones onto the existing business VoIP service in a complex or campus environment. It can also allow cell phones to access the service.

9-1-1 calls may appear like a previously mentioned VoIP calls with a business name and address or like a wireless call with a cell tower location.

Some Apps for smartphones will provide 9-1-1 calls with a combination of information from wireline and wireless. These will be discussed in another chapter.

### New Jersey's Enhanced 9-1-1 System – Special Features

### Objective 7:

Identify the special features of New Jersey's enhanced 9-1-1 system.

### **Selective Transfers**

Because each ESN represents a unique response area, transfer keys identified as F-1-Police, F-2 Fire, and F-3 Medical can be used to transfer callers from the PSAP to specific dispatch agencies or other PSAPs using the selective transfer keys. Each ESN has a unique combination of transfers associated with it. On wire line calls these transfers are always programmed for transfer to the Police,

Fire or EMS agency responsible for the area assigned the ESN. Special ESNs are created for routing and transferring wireless calls. These ESNs are built to speed transfers to other PSAPs that could possibly provide emergency services to the coverage area of the cell site instead of transferring to police, fire or EMS.

### **Fixed Transfers**

Other transfers on the New Jersey 9-1-1 Network are referred to as fixed transfers and do not change based upon the ESN from which the 9-1-1 call originated. Many PSAPs have designated fixed transfer keys for adjacent PSAPs and PSDPs to facilitate call transfers. These transfers may be made over the 9-1-1 network



to agencies equipped with enhanced 9-1-1 equipment or transferred to a regular telephone line at agencies without enhanced equipment. OETS maintains and distributes the New Jersey 9-1-1 Transfer Directory that contains the 9-1-1 network transfer numbers for all PSAPs and PSDPs in New Jersey. This directory also contains transfer numbers for other government agencies and institutions that are not on the

9-1-1 network. When calls are transferred between two enhanced sites, using the PSAP transfer numbers, the ANI and ALI information is transferred along with the caller.

These are fixed transfer keys that each PSAP in New Jersey is required to maintain:

- Poison Control allows rapid conference transfer to the Poison Control Center.
- Redundant Call this transfer connects the caller to the 9-1-1 network redundant call message. This message informs the caller that the incident they are reporting has already been received. Care must be taken before transferring a caller to this message. The call taker must first confirm that the caller is reporting the same incident and that there are no new developments being reported before transferring the caller to this recorded message. Failure to confirm that the caller has no new information or is not reporting a different incident can have serious consequences.
- Non-Emergency Call this transfers the caller to a recorded message advising that the incident they are reporting is not of an emergency nature and that they should call the appropriate agency via the agency's 10-digit number. It is important to remember that this is a generic recording used statewide, it does not inform the caller of the correct number to dial. Many agencies will simply inform the caller of the correct number to dial when the work load allows.

Public safety telecommunicators must follow their agency's standard operating procedure on the use of the Redundant Call or Non-Emergency Call fixed transfer keys. The important thing is to keep 9-1-1 access available for emergency callers. **Callers who are not reporting an emergency should not be transferred from the 9-1-1 line to another department for service.** This ties up a 9-1-1 line back to the central office even though the 9-1-1 line at the PSAP appears to be available.

### **PSAP to PSAP Transfers**

In addition to the Selective Transfer Keys the New Jersey 9-1-1 network has software that allows a direct PSAP to PSAP transfer of the caller as well as the data on the ALI screen between any PSAPs or enhanced PSDPs in the State. The direct transfer is accomplished as follows:

dispatch point for the incident being reported.

Use the PSAP Transfer Directory to look up the correct 10-digit PSAP transfer number for the appropriate PSAP or PSDP. Some PSAPs may have these numbers stored on their phone or computer system.

Advise the caller they are being transferred to the appropriate answering point or

Press the appropriate key or icon on the 9-1-1 equipment that will provide dial tone from the 9-1-1 network. The label for this key varies depending upon the type of 9-1-1 answering equipment in use at the PSAP. On some equipment the key may be labeled "FLSH" in others it is "TR" in still others it is "HFL". It is important that hands-on training take place at the PSAP to correctly identify the key to be used for this function.

After obtaining 9-1-1 network dial tone, dial the 10-digit PSAP transfer number. The call taker must remain on the line and ensure that an appropriate transfer has been completed and that the ALI information has been received if the dispatch point has enhanced equipment or that the ALI is relayed to dispatch points without enhanced equipment.

Calls can also be transferred to PSDPs that are not on the state network as well as to PSAPs and PSDPs outside of New Jersey. This is done over conventional phone numbers. ANI and ALI information WILL NOT to transferred with these calls. In these cases the sending PSAP may have to remain on the call to assist the receiving PSAP with obtaining information.

### **Alternate Routing**

The New Jersey 9-1-1 Network has the ability to direct 9-1-1 calls to alternate PSAPs in the case of an equipment malfunction or call overflow. PSAPs have pre-determined the number of rings before a 9-1-1 call is re-routed to an alternate PSAP. This varies from PSAP to PSAP so it is important that the telecommunicator know which PSAPs their calls will route to and whose calls will route to their PSAP.

### **PSAP and PSDP Equipment and Operational Standards**

The operational and equipment standards for PSAPs and PSDPs are established in the State of New Jersey

9-1-1 Regulations [N.J.A.C.17:24].

Objective 8:

List the standards and regulations pertaining to PSAP and PSDP operations.

### **Required Call Taker Position Equipment**

The equipment standards dictate that each call taker position must be equipped as follows:

<u>9-1-1</u> terminal: This unit enables the telecommunicator to receive calls and utilize the advanced features of the 9-1-1 network.

<u>Conference</u> and <u>transfer capability</u>: Keys or icons that on the 9-1-1 terminal that allow the user to perform single button transfers and conferences to other PSAPs and PSDPs and telephones on the public switched network.

<u>ALI Screen</u>: A video screen where the ALI data and telephone number are displayed. The display also lists additional information that may vary depending upon the type of telephone device used to make the call.

<u>Teletypewriter (TTY)</u>: The TTY unit must be available at each position and must either provide a printout or electronic display of the conversation.

### **Required PSAP Equipment**

In addition to the equipment required at each call taker position, there is equipment that the PSAP must have:

<u>9-1-1 printer or Electronic media storage</u>: Must be located assessable to the telecommunicators. It will record a log of details about the call after the call is transferred or terminated. In PSAPs using the printer option, complete instructions on reading the 9-1-1 printouts must take place at the PSAP as they are formatted differently depending upon the type of system used in the PSAP.

<u>Instant playback recorders</u>: Instant playback of voice or voice and ALI screen must be available for each call taker who will have direct communications with 9-1-1 callers.

<u>Logging recorder</u>: A logging recorder, connected to each 9-1-1 line or 9-1-1 telephone, that will record and time and date stamp all 9-1-1 calls.

<u>Uninterruptible Power Supply (UPS)</u>: This device will offer a degree of protection from power surges and spikes. The capacity of the UPS must be sufficient to keep all 9-1-1 telephone equipment fully operative for a minimum of 15 minutes after normal or auxiliary power fails.

### **Recommended PSAP Equipment**

The following equipment is not mandated by the 9-1-1 Regulations but is recommended:

<u>Emergency generator</u>: The generator will supply reliable auxiliary power to all critical electrical circuits. The generator should be exercised regularly to ensure it is functional when needed.

<u>Lightning protection</u>: It is suggested that a state-of-the-art common ground, ring-type lightning protection system be in place to minimize catastrophic damage and downtime due to electrical storms.

<u>Logging recorder on radio channels and other public safety telephone lines</u>: If the PSAP also serves as a PSDP it is beneficial to maintain an audio record of these messages.

### **PSAP Staffing Standards**

The regulations include the following requirements for the staffing in a PSAP:

- A PSAP must be staffed 24 hours a day, seven days a week.
- The staffing of the PSAP must be sufficient to permit the PSAP to answer all calls within ten seconds, except during the PSAP's average busiest hour during which ten percent of the calls may be answered within twenty seconds.
- Each call-taker and dispatcher position in a PSAP must be staffed by a person certified by OETS as qualified based on successful completion of an OETS approved training course.
- A PSAP serving a community that has a non-English speaking population greater than five percent of the total population must supply language interpretation service. There are two ways this may be accomplished:
  - o The PSAP may have a language interpreter available at the PSAP
  - The PSAP may have a language interpreter service available, under contract, by telephone conference call.
- Each call taker and dispatcher in a PSAP is required to receive eight hours of in-service training during each year of service following the initial certification.

### **PSAP Operations**

The 9-1-1 regulations mandate specific standards for answering and transferring 9-1-1 calls:

### Call Answering:

• All 9-1-1 calls must be answered with a generic statement such as "9-1-1 where is the emergency?"

No specific geographic or jurisdictional location should be mentioned during the call answering message. An answering message such as "Lincoln County 9-1-1 Center, where is your emergency?" is an example of an inappropriate answering message.



No specific response agency should be mentioned during the call answering message. "Police 9-1-1 Communications, what is the emergency?" is an example of an inappropriate answering message.

There are several reasons for these standards:

- If a PSAP is regional or county based, callers may become confused when they hear the name of a location other than the jurisdiction where they are physically located.
- A call may be rerouted due to an overflow or other problem and again, the caller may be confused upon hearing a different area mentioned.



• The mention of a specific type of response agency may confuse the caller if the agency mentioned is not the type of response they require.

All 9-1-1 calls must be answered at the PSAP within ten seconds, except during the PSAP's average busiest hour during which ten percent of the calls must be answered in twenty seconds.

Whenever possible and practical, PSAPs and PSDPs responsible for dispatching emergency medical services must provide pre-arrival instructions using Emergency Medical Dispatch guide cards or a protocol system approved by the New Jersey State Department of Health and senior services, Office of Emergency Medical Services.

### Call Transfers:



Following the receipt of a 9-1-1 call requiring dispatch of emergency medical, emergency police, or emergency fire services, the PSAP call taker must transfer the caller to the appropriate dispatch agency within 20 seconds for 90 percent of the calls received. If the PSAP also serves as the PSDP with respect to some or all emergency services the call taker must

take appropriate dispatch actions within that timeframe.

If the PSAP does not serve as a PSDP or the call was re-routed from another PSAP the PSAP call taker must transfer to the appropriate PSDP. Occasionally, circumstances may require alternate disposition of a call. For example:

- A call received from a person who does not speak English may have to be transferred to a language interpreter service, and the call taker may have to relay the information to the PSDP.
- Call information received via TTY may be relayed to the PSDP by the PSAP call taker.
- The caller may disconnect before the call taker is able to complete the transfer. In this case ALI information and other details received prior to the disconnection may be relayed to the PSDP by the PSAP call taker.
- The receiving PSAP is unable to transfer the caller to the proper PSAP due to equipment problems (trunks down or busy). PSAPs should develop a policy for when to gather information from caller and methods to relay information to proper PSAP.

No "blind transfers" are permitted. The call taker must advise the calling party that the call is being transferred. The call taker must advise the calling party to remain on the line while the transfer takes place. The call taker must remain on the line and ensure that an appropriate transfer has been completed and that the ALI information has been received if the dispatch point has enhanced equipment or that the ALI is relayed to dispatch points without enhanced equipment.

### Non-emergency calls:

Occasionally a call will be received on 9-1-1 that is not of an emergent nature. Call takers have two options when this occurs:

- If circumstances permit, the call taker may verbally refer the caller to the appropriate agency for the service required. The caller should not be transferred to another agency on a non-emergent manner.
- The caller may use the fixed transfer key that transfers the caller to the 9-1-1 network prerecorded message pertaining to non-emergency calls.

### Redundant Calls:

Some emergency event may result in several callers reporting the same incident. The fixed transfer connection to the 9-1-1 network redundant call prerecorded message may be used when such calls are received. It is essential that the call taker verify that callers are in fact reporting the same incident and that they have no additional information to provide prior to being transferred to the redundant call message.

As an example, if a caller reports an automobile accident on the corner of Main and Oak Streets, subsequent callers must be questioned to ensure they have no additional information such as the status of injured persons before they are transferred to the canned message. Additionally, PSAPs that are not PSDPs or are serving as a regional center may have specific guidelines as to whether subsequent callers will be transferred to the PSDP or to the redundant call message. Finally, call takers receiving follow-up calls from calling parties who are awaiting arrival of emergency response vehicles should make appropriate inquiries to ensure the situation remains as initially reported. The calling party should be transferred to the appropriate dispatch agency if any further developments are being reported.

### Abandoned Calls:



At times, a caller may dial 9-1-1 but disconnect prior to being answered at the PSAP. The 9-1-1 regulations do not specify how individual PSAPs handle such calls. It is important that the

**PSAP** establish a standard procedure outlining how such calls should be handled. Call takers are alerted to abandoned calls in varying ways dependent upon the type of 9-1-1 equipment used in the PSAP. Training on how abandoned calls are delivered and handled should take place in the PSAP.

While some abandoned calls may be the result of misdialing or pranks it should be remembered that there is always the chance that the nature of the emergency may have resulted in the premature disconnect. Appropriate follow up on such calls has resulted in lives being saved.

### Follow up on Abandoned Calls Pays Off

In North Brunswick, Middlesex County, a caller trying to report a burglary in progress had the telephone line cut before the call taker picked up the line. A patrol unit was dispatched based upon the ALI received and an apprehension of a person armed with a knife was made.

In the City of Bayonne, in Hudson County, a call taker was able to send emergency medical aid even though the calling party simply stated "sick, emergency" before hanging up. The ALI information was appropriately transferred to the emergency medical dispatch point for action. An unconscious male was located at the location provided.

### **Reading the ALI Monitor**

### **□**Objective 9:

Demonstrate the ability to use the information presented on the ALI monitor.

The information provided on the ALI monitor for enhanced 9-1-1 calls provides benefits to the telecommunicator, the emergency responders and the public. All of New Jersey's PSAPs receive the ALI data in the same format regardless of the type of call answering equipment used in the facility. Initially all calls were from standard telephones from a fixed

location requiring only occasional warning messages to alert the call taker of special information about the telephone service from which the call is was being placed. As technological advances took place it was necessary to modify the information provided to accommodate calls received from wireless devices, out-of-state call centers, and Voice over Internet Protocol (VoIP) services.

The following section will thoroughly review the format of the information displayed on the ALI monitor and explain and the significance of that information.

### Wire line ALI Screen

	T: 1
	Line 1
856-555-4522 19:30:34 1-27-01	Line 2
SMITH, RONALD	Line 3
000215 N ATLANTIC	Line 4
AVE	Line 5
	Line 6
LAUREL SPRINGS BORO NJ	Line 7
	Line 8
RESD	Line 9
	Line 10
PILOT #856-555-4522 ESN 1465	Line 11
CAMDEN CO COMMUNICATIONS	Line 12
LAUREL SPRINGS PD 856 783-4900	Line 13
LAUREL SPRINGS FD 856-783-4444	Line 14
LAUREL SPRINGS EMS 856-783-4444	Line 15
LEC BELAT	Line 16

Figure 12: sample wireline ALI screen

- LINE #1 CAUTION MESSAGE
- LINE #2 ANI(NPA, NXX, LFigure 8: Standard wire line ALI screen
- LINE #3 SUBSCRIBER NAM
- LINE #4 ST #, ST NUMB TRAILER, ST NAME PREFIX, ST NAME

```
LINE #5 ST NAME(CONT), ST NAME SUFFIX, ST NAME TRAILER DIR
LINE #6 LOCALITY
LINE #7 MUNICIPALITY, STATE
LINE #8 BUILDING ID
LINE #9 UNIT IND, UNIT #, FLOOR IND, FLOOR #, CLASS OFSERVICE
LINE #10 BLANK LINE
LINE #11 PILOT NUMBER (MAIN BILLING NUMBER), ESN
LINE #12 NAME OF PSAP
LINE #13 NAME OF POLICE AGENCY, 7-DIGIT POLICE NUMBER
LINE #14 NAME OF FIRE AGENCY, 7-DIGIT FIRE NUMBER
LINE #15 NAME OF EMS AGENCY, 7-DIGIT EMS NUMBER
```

Line 1: Line 1 will be blank if there is no warning associated with the telephone service. The most common caution messages on wireline calls are on Page 56.

Line 2 displays the calling party's telephone number (ANI), the date and time of the call. See the above for caution messages that may pertain to the ANI displayed on this line.

Line 3 displays the name of the person who subscribes to the telephone service. The call-taker must verify the name of the person calling since this may or may not be the same person who subscribes for the service.

Line 4 lists the street address information pertaining to the telephone being used. The following items are found on this line:

Street number

LINE #16 LEC INFORMATION

Street number trailer - a letter or other number attached to the street number.

Street name prefix - a letter or letters which precede the street name and which usually indicate a direction such as "N" for north or "SW" for southwest.

Street name

Line 5 lists additional street address information as follows:

Continuation of street name when needed.

Street name suffix - a standardized abbreviation such as "ST" for STREET or "BLVD" for BOULEVARD.

Street name trailer - a letter or letters that follow the street name suffix which usually indicate a direction such as "N" for north or "SW" for South West.

Line 6 may list the locality associated with the address. Not all addresses have a locality associated with them. A locality is a name assigned to a postal delivery area that may encompass several municipalities and in some cases cross county boundaries. The name may be that of a municipal jurisdiction or a section of a municipal jurisdiction.

Line 7 lists the name of the municipality and the state for the address.

Line 8 lists the building or complex name associated with the address if applicable.

Line 9 supplies two types of information:

- 1) More specific location information such as building number and floor number.
- 2) Class of service: the following are some of the more commonly encountered class of service codes for wire line calls:
  - RESD indicates the caller has residential telephone service.
  - BUSN indicates the call is from a telephone that has business service.
  - COCT indicates the call is being made from a privately owned pay telephone.
  - COI2 indicates the call is being made from a pay phone owned and operated by Verizon.

There are several others that indicate specific types of phone service such as those with various types of CENTREX service. There are specific Class of Service codes associated with VoIP and wireless calls which will be reviewed later in this unit.

### Line 10 is blank

Line 11 contains the pilot number of the calling party's telephone service and the Emergency Service Number (ESN) for the address.

A pilot number is a telephone number for the main service from a location. If a residence has "teen phone" service the number for the teen phone would be listed on line 2 of the ALI monitor and the main number for the residence would be listed as the pilot number.

As mentioned in the section on caution messages, several types of business telephone systems have a main number and several extensions from the main number. In such a case, the pilot number would list the main billing number and the ANI, listed on line 2, would indicate the outgoing trunk from which the call was made.

An Emergency Service Number (ESN) is a number that defines a geographic area with a specific set of emergency service providers. All municipalities have a default ESN, used to route calls with addresses that don't match the database and the other that reflects the response agencies for the area. Each ESN is programmed to deliver the calls made from within its boundaries to a specific PSAP (or alternate PSAPs in the event of an overflow).

Line 12 lists the name of the PSAP assigned to the caller's ESN.

Lines 13 through 15 list the emergency response agencies for the calling party's location. These are the locations to which the call may be transferred using the selective transfer function keys. The ten-digit numbers for the agencies listed are not the numbers the call is being transferred to, but may assist the call-taker should a problem be encountered in transferring the call using the single button assigned for that service. If the caller is reporting an incident that occurred in another ESN, the call must be transferred using speed-dial or other transfer method. *The F-1 Police, F-2 Fire and F-3 EMS transfer keys will only transfer to the agencies currently displayed on the ALI screen.* 

Line 16 provides information about the Local Exchange Carrier (LEC) that provides the local telephone service for the subscriber:

Local Exchange Carrier (LEC) Identification:

The Federal Communications Act of 1996 opened the local telephone service market to competition. Regardless of the LEC from which a customer obtains service, the 9-1-1 call is routed to a PSAP over the established 9-1-1 network.

The LEC identification consists of up to five alpha/numeric characters abbreviating the full



name of the LEC providing service to the customer. This information may be used for directing database errors to the appropriate carrier and for tracking trouble reports. A listing of all authorized LECs in New Jersey, as well as contact information, can be found on the OETS Internet Site: <a href="www.state.nj.us/911">www.state.nj.us/911</a> or OETS can be contacted by telephone at 609-777-3950. In addition there is the NENA Company ID file: <a href="http://www.nena.org/?page=CompanyID">http://www.nena.org/?page=CompanyID</a>. This list

includes companies that offer service from outside of the state and may not appear on the OETS list.

### Wire line ANI/ALI Error Message Screens

*NO RECORD IN DATABASE*	Line 1
908-555-1432 09:30:34 11-2	25-12 Line 2
	Line 3
	Line 4
	Line 5
	Line 6
	Line 7
	Line 8
	Line 9
	Line 10
	Line 11
	Line 12
	Line 13
	Line 14
	Line 15
	Line 16



It is the responsibility of each telephone service provider to forward subscriber information to the Verizon DMC to be included in the 9-1-1 database. While every attempt is made to ensure that the data is entered when the telephone service is

Figure 13 sample NO RECORD FOUND ALI screen

activated, situations may arise where the data has not been entered but the service is on. In such cases the ALI screen will only

contain a warning message on line 1 and the caller's number with the date and time of the call on line 2.

As there is no database record for this telephone number, the rest of the fields on this screen are blank. When this type of call is received, the Verizon DMC should be notified using a *PSAP Inquiry Form* \*(see Attachment 1) faxed to the Verizon DMC at 800-637-9173. When circumstances allow, the caller should be questioned to determine the correct address and service provider information which should be entered in section 2 of the Inquiry form. If the call is of a nature where such information cannot be obtained, that should be noted on the inquiry form.

With this type of call, the caller must be thoroughly questioned to determine the location information normally presented on the ALI screen. If the call must be transferred for police, fire or medical dispatch the call taker must dial the transfer number, the selective transfer keys will not function.

*CAUTION ANI FAILURE*		Line 1
200-911-0906 09-:30:34	11-25-12	Line 2
		Line 3
CARRIER: MCI METRO		Line 4
SERVING OFFICE:		Line 5
PISCATAWAY, NJ		Line 6
PSWYNJO1234		Line 7
		Line 8
		Line 9
TO CONTACT CARRIER CALL:		Line 10
1-800-555-1234		Line 11
		Line 12
		Line 13
		Line 14
		Line 15
		Line 16

Figure 14 sample ANI failure

For both wire line and wireless 9-1-1 calls, the data presented on the ALI screen is associated with the telephone number (ANI) from which the call is made. Occasionally a problem will occur and the telephone number is not transmitted to the database. In this case the call taker will see an ANI failure screen. The caution message on line 1 clearly states that an ANI failure has occurred. Line 2 displays a code that indicates which provider originated the ANI failure as well as the date and time the call was received. Lines 4 through 7 provide information regarding the carrier and the central office for the call in question. If there is no record for the carrier in the database line 10 will state "Call 9-1-1 Control Center" when there is a record this line states "To Contact Carrier Call:". Line 11 provides the telephone number for the carrier providing telephone service for the caller. This number can be used to advise the carrier of the trouble.

These calls will be routed to either a county PSAP, State Police PSAP or regional PSAP based upon the telephone trunk group that carried the call. The caller must be questioned to determine the

information normally provided on the ALI screen. There is no transfer capability using the police, fire or medical transfer keys since these transfers are selective based upon the assigned ESN and there is no ESN assignment on an ANI failure. If the caller is unable to speak or the call is abandoned, the carrier or the control center may be contacted to see if any

### \*PSAP Inquiry Forms:

This form is used to alert the DMC or the telephone service provider of omissions or errors in the database. An Inquiry Form should be completed whenever the location information displayed on the ALI screen is incorrect or in the case of no record found in the database. The form should be faxed to the LEC responsible for the customer's record or the Verizon DMC for no record found calls.

information can be determined to identify the source of the call. Wi

### Wire line ALI Screen, Special Circumstances

In designing the network, it was decided that in certain circumstances it would be a benefit to have someone be able to call directly into the PSAP over the 9-1-1 lines from outside of New Jersey. The most likely was telephone operators which resulted in the creation of "operator service numbers". If a person dialed "0" and was connected to an operator outside of the state, the operator would be able to connect the caller to the PSAP over the 9-1-1 network. Unfortunately, there would be limited information available on the ALI screen. They are identified as "3<sup>rd</sup> Part Conference" calls.

*CAUTION* 3RD PARTY CON	FERENCE	Line 1
908-250-4699 19:30:34	1-27-09	Line 2
3RD PARTY CONFERENCE		Line 3
000000 UNKNOWN ADDE	RESS	Line 4
		Line 5
		Line 6
UPPER DEERFIELD	NJ	Line 7
		Line 8
		Line 9
		Line 10
PILOT # 908-250-4699	ESN 1792	Line 11
CUMBERLAND COUNTY COMM		Line 12
NJSP BRIDGETON 856	235-1000	Line 13
UD TWP FIRE 3 856	933-0555	Line 14
UD TWP EMS 856	969-3128	Line 15
LRC VE	EZ	Line 16

Figure 15 sample shoes 9-1-1 call transferred into network from outside of the state.

Each municipality in the state was given a number that could be dialed from anywhere that would be answered at its Primary PSAP. It was also made available to service providers such as "OnStar and medical

alarm companies. The condition was that the provider would receive a phone call from the customer and would be able to conference the call with the PSAP allowing them to interrogate the caller directly. No automatic alarms, phone calls only.

### **Wireless ALI Screens:**

There are currently three phases of wireless 9-1-1 service. Each of these phases will provide different information on the ALI screen. In this review only areas that vary from the information found on the wire line screens will be examined.

### **Wireless Default Screens:**

All of the wireless carriers have completed modifying their systems to deliver wireless Phase 2 (WPH2) information. However, some calls may still be received that are not Phase 2 capable and will be delivered with a slightly enhanced Phase 0 service as show in Figure 11. This may be because the call is processed through a new tower that has not yet had the Phase 2 routing information programmed or because both of the trunks that carry calls for the service provider are unavailable. All calls processed in this manner are generally routed to a single site for each county. In areas with a county PSAP the calls will be routed there. In places where there is no county PSAP the calls may be routed to the New Jersey State Police PSAPs or large municipal or regional PSAPs. Since there is only a single default screen for each county or region, no specific cell site information is provided.

* WRLS PH1 *	← Line 1
908-555-2345 09:30:34 12-08-08	← Line 2
PCS/WIRELESS SERVICES PROVIDER	← Line 3
000001 ADDRESS UNKNOWN	← Line 4
ST	← Line 5
PCS/WIRELESS DEFAULT	← Line 6
BURLINGTON COUNTY XX	← Line 7
	← Line 8
FLR WRLS	← Line 9
	← Line 10
ESRD # 908-250-7112 ESN 5404	← Line 11
BURLINGTON CO COMM 609 265-1000	← Line 12
F1=NJSP BRDNTN 609 298-1170	← Line 13
F2=PENNSYLVANIA SP 215 493-4011	← Line 14
F3=PHILADELPHIA PD 215 686-3128	← Line 15
LEC VRZWL	← Line 16

Figure 16: sample Wireless default ALI screen

The caution message on line 1 of Figure 11 states "WRLS PH1" alerting that this is not a call capable of Phase 2 service. The caller's wireless telephone number will be found on line 2 along with the date and time of the call. Because this is a generic screen used throughout a region, no specific information regarding the location of the cell site processing the call is supplied. Lines 3 through 7 will only indicate that the address is unknown and that the site is somewhere in the jurisdiction of the PSAP receiving the call. The field on line 7 that normally displays "NJ" for the

State of New Jersey will display "XX" for all wireless calls. Listing the state as XX serves two purposes:

- It allows addresses that do not exist to be entered into the database. Normally, all addresses entered into the database are compared to the New Jersey Master Street Address Guide (MSAG) to ensure that the address is a legitimate location in the state. Quite often the addresses listed on wireless calls are not true street addresses; rather they are sites where no true address is assigned. By assigning the pseudo state of XX to the address the database will not reject these address assignments.
- A second reason for listing the state as XX is that it helps to remind the call taker that the call may not be from a caller in New Jersey. Because wireless signals can travel some distance before hitting a cell tower, calls have been received in New Jersey PSAPs that are from callers in New York, Pennsylvania, Delaware or Connecticut.

On Line 9, the class of service is listed as "WRLS" indicating that this is a wireless call that does not have true Wireless Phase 1 service. In order to be classified as a Phase 1 call the ALI would have to provide the location of the cell tower as well as the calling party's number. On default screens only the caller's number is available.

Line 11 lists the Emergency Service Routing Digits (ESRD) used to route the call to the PSAP. Although this looks like a regular telephone number, it is not a number that can be dialed to reach the caller. It is a specially assigned number used by the wireless network to route the call to the correct PSAP.

The selective transfers listed on lines 13 through 15 are assigned differently than those assigned for wire line calls. On wire line calls the selective transfers are programmed to go to the jurisdiction's police, fire or medical dispatch agency. For wireless calls, the transfers are programmed to go to three alternate PSAPs. This is done because wireless calls may come from callers in an area outside the jurisdiction where the call is received and this will allow for rapid transfer to agencies that may not already be in the PSAP's speed dial list.

Line 16 shows the LEC that provides the ALI information.

#### Wireless Phase 1:

```
* WRLS PH1 *
                                         \leftarrow Line 1
911-789-2345 09:30:34
                           12-08-03
                                         ← Line 2
VERIZON WIRELESS
                                         \leftarrow Line 3
000088
                  DENNISVILLE
                                         ← Line 4
                                         \leftarrow Line 5
RADIUS
        5 MILES
                                         ← Line 6
MIDDLE TWP
                                         \leftarrow Line 7
                                  \mathbf{x}\mathbf{x}
+039.073200 -74.492600
                                         ← Line 8
                                         ← Line 9
                                 WPH1
                                         ← Line 10
                           ESN 5404
                                         ← Line 11
ESRD # 609-511-4000
NJSP ODU - SOUTH COMM 4
                                         ← Line 12
                                         ← Line 13
F1=GS PKY BASS RVR 609
                           296-2031
                                         ← Line 14
F2=MIDDLE TWP PSAP 609 465-8700
F3=LOWER TWP PSAP
                           886-2711
                                         ← Line 15
                     609
                           VRZWL
                                         ← Line 16
                      LEC
```

Figure 17: sample Wireless Phase I ALI screen

Line 1 displays \*WRLS PH1\* the warning message that this is a Phase 1 call that is not capable of Phase 2 service.

Line 2 displays the calling party's call back number if the wireless device has a service plan. If the device does not have a service plan, the number displayed will be a surrogate number. A surrogate number is only useful to identify the unit making the call but is not a dialable number. All surogate numbers start with the digits 911 and then seven digits of the unit's electronic serial number. These numbers are used for wireless phones "out of the box", no longer have a service plan, phones from carriers without roaming agreements, and those that are turned over to community programs.

Line 3 lists the name of the service provider for the caller's telephone, lines 4 and 5 list the address information for the cell tower processing the call. Sometimes this will be a valid street address and other times the address may have a street number assigned that does not fall in the range of numbers that actually exist in the jurisdiction. Additionally, the street name directional suffix (NE is the directional suffix in figure 12) indicates the direction of the cell site antenna that is processing the call.

Line 6 lists the cell site's coverage radius. This area is an approximation and the caller may not necessarily be within the radius listed.

Line 8 provides the latitude and longitude of the cell tower processing the call.

Line 9 shows that this is a Phase I Class of Service.

Lines 10 through 16 are the same as the WRLS ALI screen.

* WRLS PH2 *	← Line 1
973-555-2345 09:30:34 12-08-03	← Line 2
AT&T WIRELESS	← Line 3
000000655 ABSECON	← Line 4
BLVD SE	← Line 5
RADIUS 04 MILES	← Line 6
ATLANTIC CITY XX	← Line 7
+039.3655560 -074.424450	← Line 8
UNC:0000150 67% WPH2	← Line 9
	← Line 10
ESRD # 609-511-6545 ESN 5935	← Line 11
ATLANTIC CITY PD	← Line 12
F1=EGG HARBOR CITY 609 235-1000	← Line 13
F2=PLEASANTVIL 609 933-0555	← Line 14
F3=AC EXPRESSWAY 609 969-3128	← Line 15
LEC AWS	← Line 16

Figure 18: sample Wireless Phase II ALI screen

When a call is received with wireless Phase 2 information, as show in Figure 13, line 1 simply displays "WRLS PH2". There are several warning messages that may be received for calls that are capable of Phase 2 but for some reason arrived with Phase 1 information these screens will be reviewed later in this unit.

As with wireless Phase 1 calls, lines 3 through 7 provide information regarding the wireless carrier providing service for the caller and the location of the cell tower.

The latitude and longitude listed on line 8 provide an approximate location of the caller. The address lines (4 and 5) are still the cell tower and most of the time not change with the rebid. However, for some carriers, if the cell tower processing the call changes this may display when the call is rebid.

On line 9 the uncertainty and confidence factors are listed. This information notifies the call taker as to the distance the caller might be from the latitude and longitude supplied, and how certain the wireless service provider is that the caller may be in that area. It is also important to note that the Class of Service on line 9 is WPH2 which indicates that this is a true Phase 2 call. Figure 14 is a graphical demonstration of this information as shown on the ALI screen in figure 13.

Lines 10 through 16 are the same as the WRLS ALI screen.

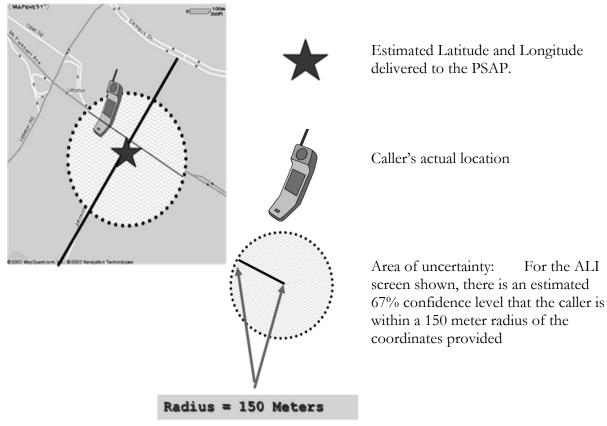


Figure 19: Uncertainty and Confidence factors

Figure 13 shows a wireless Phase 2 screen when all of the technology has worked as expected. Unfortunately, this is not always the case. Many calls that are capable of providing Phase 2 information may be initially delivered to the PSAP with Phase 1 data or may be missing some of the Phase 2 information. The PST is alerted to this situation by the caution messages on line 1 of the ALI screen show in figure 14.

```
* WRLS PH2 LAT/LONG NOT AVAIL*
                                          \leftarrow Line 1
973-555-2345 09:30:34
                            12-08-03
                                          ← Line 2
AT&T WIRELESS
                                          ← Line 3
000000655
                   ABSECON
                                          ← Line 4
                                   SE
                                          \leftarrow Line 5
RADIUS 04 MILES
                                          \leftarrow Line 6
ATLANTIC CITY
                                          \leftarrow Line 7
                                   XX
+039.3654000 -074.425222
                                          ← Line 8
UNC:
                                          ← Line 9
                                  WPH1
                                          ← Line 10
ESRD # 609-511-6545
                             ESN 5935
                                          ← Line 11
                                          ← Line 12
ATLANTIC CITY PD
                                          ← Line 13
F1=EGG HARBOR CITY 609
                            235-1000
F2=PLEASANTVIL
                      609
                            933-0555
                                          \leftarrow Line 14
F3=AC EXPRESSWAY
                      609
                            969-3128
                                          \leftarrow Line 15
                       LEC
                                          \leftarrow Line 16
                           AWS
```

Figure 20: Wireless Phase 2 capable ALI screen with caution message.

### Wireless Caution Messages:

These caution messages alert you that the call may be capable of Phase 2 service and that action can be taken to retrieve that information. The action required is known as a "rebid". This is a function performed by the 9-1-1 telephone equipment in the PSAP when the call taker presses the rebid key or icon on the answering equipment. The label for this function varies depending upon the vendor providing the answering equipment. Some of the names for the rebid function include: retransmit, ALI, resend, ALI request. Training on this function must take place at the PSAP. When the rebid function is performed, the equipment sends the calling party's number along with the ESRD back to the wireless network to attempt to retrieve the Phase 2 data. Occasionally this may require more than one rebid. It is important to wait approximately 30 seconds between each rebid otherwise the signals may not go through properly. When the rebid has been successful the ALI screen will refresh, the caution message will change to "\*WRLS PH 2\*, the latitude and longitude will update to the caller's location, the uncertainty and confidence fields will be filled and the class of service will change to WPH 2.

#### **VoIP ALI Screens**

Here we will examine examples of ALI screens displayed for stationary and nomadic services. The technology for these services and the VoIP mobile services are still under development. You may find that the screens delivered with calls through these services may vary depending upon the provider.

# **Stationary VoIP:**

Many providers of this service will route calls in the same manner as the traditional landline telephone providers using the MSAG. Such calls will appear as in figure 15.

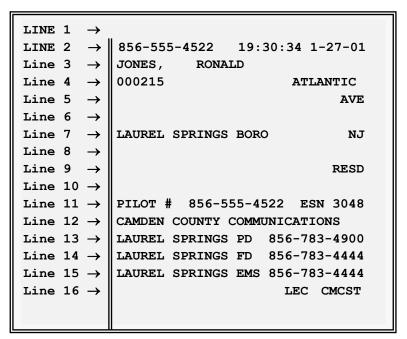


Figure 21: sample Stationary VoIP ALI Screen

Lines 1 through 15 appear the same as traditional landline telephone service.

Line 16 displays the LEC. This is the only indication that this may be a VoIP provider. When you look up the ID it shows a company that does not provide traditional telephone service in your area.

#### Nomadic VoIP:

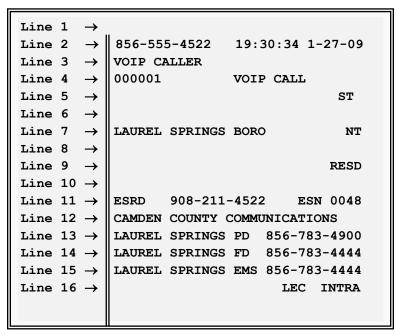


Figure 22: sample Nomadic VoIP Service Default ALI Screen

To implement "nomadic" VoIP service "shell records" where built for each municipality shown in figure 16. Like a default wireless ALI screen this allows the caller to be directed to the correct PSAP even if there is no information available from the VoIP provider.

Line 2 shows the caller number, time and date.

Line 16 shows the VoIP provider.

It is the responsibility of the VoIP provider to provide the data and the routing to fill lines 1 through 10 on the ALI screen. The "nomadic" VoIP ALI screen combines the appearance of a landline call and a wireless call. The ability to recognize this becomes more critical as industries combine the functions of traditional telephone, wireless, internet based, broadband and other technologies to provide communications.

When a PSAP answers a 9-1-1 from a "nomadic" VoIP provider the screen appears as in figure 22.

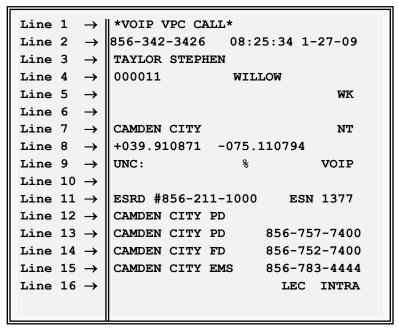


Figure 23: sample Nomadic VoIP call with subscriber ALI

Line 1 the warning line indicates that this is a VoIP call.

Line 2 shows the caller's number, date and time.

Line 3 shows the customer name.

Lines 4 and 5 display the address.

Line 6 is blank

Line 7 displays the municipality; the state will appear as "NT" not "NJ".

Line 8 displays the latitude and longitude of the address appearing on lines 4 and 5.

Line 9 uncertainty and confidence may not be provided; the Class of Service is VOIP.

Line 10 is blank

Line 11 displays the routing digits (ESRD or ESQK) and the ESN.

Lines 12 through 16 show the PSAP, fixed transfers and LEC in the same manner as a traditional landline telephone.

Line 1	1 -	$\rightarrow$	*VOIP VPC TIMEOUT-REBID*						
Line 2	2 -	$\rightarrow$	856-555-4	522	19:30	0:34	1-2	7-09	
Line 3	3 -	$\rightarrow$	VONTAGE						
Line 4	4 -	$\rightarrow$	000001		VOIP	,			
Line 5	5 -	$\rightarrow$						ST	
Line (	6 -	$\rightarrow$							
Line 7	7 -	$\rightarrow$	CAMDEN CI	YT				NT	
Line 8	8 -	$\rightarrow$	VOIP SHEI	LLR	ECORD				
Line 9	9 -	$\rightarrow$	UNC:		용		7	VOIP	
Line 1	10 -	$\rightarrow$							
Line 1	11 -	$\rightarrow$	ESRD 856	5-21	1-1000	E	SN	1377	
Line 1	12 -	$\rightarrow$	CAMDEN CI	TY :	PD				
Line 1	13 -	$\rightarrow$	CAMDEN CI	TY :	PD	856-7	<b>757</b>	-7400	
Line 1	14 -	$\rightarrow$	CAMDEN CI	TY :	FD	856-7	52	-7400	
Line 1	15 -	$\rightarrow$	CAMDEN CI	TY I	EMS	856-7	83	-4444	
Line 1	16 -	$\rightarrow$				LEC	: 1	INTRA	

Figure 24: sample Nomadic VoIP ALI Warning Message

Because these calls must route through a VPC, there is a chance that the ALI data may not arrive with the call shown in figure 18. In such cases the caution message on line 1 will alert the PST to use the re-bid function to update the ALI screen. (Figure 19)

#### Anomalies on VoIP ALI Screens

It has been noticed that some of the VoIP providers are displaying information on the ALI screen that does not match the format of the New Jersey 9-1-1 network.

Street names such as US HWY NO 130 may appear as Route 130. The suffix AVE as Avenue.

Local or regional names may appear in place of actual municipal names. The designation BORO, TWP, CITY or the like may be omitted resulting in routing errors.

Routing base on post office delivery and not the municipality have occurred.

## **VoIP Default Routing:**

In the event that a 9-1-1 call on a VoIP service cannot be routed for any reason each provider has designated "call centers' that will answer this call. The "call center" will attempt to locate the caller and transfer them to the correct PSAP. In New Jersey this may be accomplished by using the method described in the **Reading the ALI Monitor** section of this book, "3rd PARTY CONFERENCE".

```
*CAUTION* 3RD PARTY CONFERENCE
LINE 1
LINE 2
              908-250-4699
                                 19:30:34 1-27-09
              3RD PARTY CONFERENCE
Line 4
              000000
                            UNKNOWN ADDRESS
Line 5
Line 6
         \rightarrow
              UPPER DEERFIELD
                                                 NJ
Line 8
Line 9
Line 10 \rightarrow
Line 11 \rightarrow
              PILOT # 908-250-4699
                                           ESN 1792
Line 12 \rightarrow
              CUMBERLAND COUNTY COMM
Line 13 \rightarrow
              NJSP BRIDGETON
                                    856
                                           235-1000
                                           933-0555
Line 14 \rightarrow
              UD TWP FIRE 3
                                    856
Line 15 \rightarrow
                                    856
                                           969-3128
              UD TWP EMS
Line 16 \rightarrow
                                         LEC
                                             VEZ
```

Figure 25: sample 3rd PART CONFERENCE ALI Warning Message

Line 1 indicates that this call has been transferred to the PSAP from outside of the State of New Jersey.

Line 2 shows the "Operator Service Number" used to transfer the call to the PSAP. This will match the PILOT # displayed on Line 11 along with the time and date. There is an OSN for each municipality on New Jersey.

Line 3 displays "3rd PARTY CONFERENCE" rather than the calling party or customer.

Line 4 will display no valid address or location.

Lines 5 and 6 are blank.

Line 7 displays the municipality the person transferring the call believes the caller to be located. This is based on the information the caller has given them.

Lines 8, 9 and 10 are blank.

Line 11 will display the number used to transfer the call to the PSAP and the default ESN for the municipality chosen.

Lines 12 through 16 will display the PSAP and fixed transfers for the default ESN.

#### **Wireless/VolP ALI Screens Combinations**

Automobile manufacturers are offering vehicle telemetry services that can utilize both wireless and VoIP technology. In the event of a collision some may use the occupant's cell phone to call 9-1-1 which can allow the PSAP to speak directly to the person in the vehicle and have a chance to obtain a Phase II location. Others may use a cell phone built into the vehicle to call an operator service. These operators can speak to the person in the vehicle and provide assistance. In addition, they may be able to transfer the caller to the local PSAP based on the location provided by the on-board GPS system. This transfer can be done using "3rd PARTY CONFERENCE", as show in figure 19, or a VoIP interface that provides the name and callback number of the service and the latitude and longitude of the vehicle shown in figure 20.

·					
Line 1 $\rightarrow$	*VOIP VPC CALL*				
Line 2 $\rightarrow$	866-866-5002 19:30:34 1-24-12				
Line 3 $\rightarrow$	ONSTAR TELEMATICS CALL CENTER				
Line 4 $\rightarrow$	000000				
Line 5 $\rightarrow$					
Line 6 $\rightarrow$					
Line 7 $\rightarrow$	DENVILLE TWP NJ				
Line 8 $\rightarrow$	+040.881633 -074.488445				
Line 9 $\rightarrow$	UNC:0000000 % VOIP				
Line 10 $\rightarrow$					
Line 11 $\rightarrow$	ESRD 856-511-1365 ESN 0294				
Line 12 $\rightarrow$	DENVILLE PD				
Line 13 $\rightarrow$	DENVILLE PD 973-627-4900				
Line 14 $\rightarrow$	MAIN ST RFC #1 973-627-4900				
Line 15 $\rightarrow$	MAIN ST RESCUE CO1 973-627-4900				
Line 16 $\rightarrow$	LEC INTRA				

Figure 26: sample Wireless/VoIP ALI screen vehicle telemetry provider

On this ALI screen Line 1 warns that this is a VoIP call.

Line 2 shows the callback number of the service provider, not the subscriber, along with the time and date.

Line 3 shows the name of the service provider.

Lines 4 and 5 are blank as there is no address to provide.

Line 7 shows the municipality that the latitude and longitude indicates.

Line 8 displays the latitude and longitude obtained from the vehicles on board GPS. The service provider may be able to allow the PSAP to speak directly to the vehicle occupants as well as provide information about the incident and occupants that will not display on the ALI screen.

Line 9 the uncertainty and confidence fields may be blank, the COS will display VOIP. While the call started as a wireless call to the service provider it is transferred to the PSAP as a VoIP call.

Lie 10 is blank.

Line 11 displays the routing digits used to send the call to the PSAP and the default ESN for the municipality.

Lines 12 through 16 will show the PSAP and fixed transfers for the default ESN.

```
*VOIP VPC CALL*
Line 1
Line 2
              609-610-0676 12:30:34 04-26-16
             MARS, CHARLES-MOBILE RAPIDSOS
Line 3
Line 4
              000001
                                ACADEMY
Line 5
              RSOS CARCRASH ACC 20M
             WESTAMPTON TWP
                                                NJ
Line 8
              +040.016338 -074.816186
             UNC:
Line 9
                                              VOIP
Line 10 \rightarrow
Line 11 \rightarrow
                                         ESN 1112
             ESRD
                     856-211-4265
Line 12 \rightarrow
             BURLINGTON CO COMM
             WESTAMPTON TWP PD
Line 13 \rightarrow
                                    609-267-8300
             BURL CO FIRE DISP
Line 14 \rightarrow
                                    609-267-8300
             BURL CO EMS DISP
Line 15 \rightarrow
                                    609-267-8300
Line 16 \rightarrow
                                       LEC BAND
```

Figure 27 9-1-1 call made for a cell phone using an APP that appears as a VoIP call.

This 9-1-1 call was made using an app available from the service provider's app website. When activated the app places a wireless 9-1-1 call using VoIP technology to provide the name of the person registered on the device, the call back number and offers an address based on the latitude and longitude determined by the location software on the device. The routing is based on wireline not wireless routing even though a cell phone is being used to place the call.

#### **Cell Service Extenders**

In some areas where wireless phone service is poor or none existent the wireless provider may offer a device that will act like a miniature cell tower. The subscriber places this device in their home or business and connects it to the internet. The subscriber then connects their wireless phones to the device and it will allow only those phones to use the device. When a 9-1-1 call is made the ALI screen, shown in figure 21, may look like a typical wireless Phase II call with one exception. The address displayed will be the callers, since the location of the "tower" is the same as the caller and the location information is maintained in the provider's database. There is no need to search for the caller using satellite or network solutions used in traditional cell phone calls. Coverage is usually a matter of 15 to 20 feet so it is considered reasonable to use

the address.

* WRLS PH2 *	← Line 1
609-789-2345 11:45:34 12-08-11	← Line 2
FIXED ATTMO 8006356840 OPT4	← Line 3
000002388 LINDEN	← Line 4
AVE	← Line 5
	← Line 6
WATERFORD TWP XX	← Line 7
+039.771838 -074.851956	← Line 8
UNC:0000109 90% WPH2	← Line 9
	← Line 10
ESRD # 609-511-5723 ESN 5445	← Line 11
CAMDEN CO COMUNICATIONS	← Line 12
F1=NJSP TURNPIKE 856 235-1000	← Line 13
F2=NJSP BELLMAWR 856 933-0555	← Line 14
F3=PHILADELPHIA PD 215 686-3128	← Line 15
LEC ATTMO	← Line 16

Figure 28: sample Wireless/VoIP miniature cell site

Line 1 warns that this is a wireless Phase II call.

Line 2 shows the callback number of the subscriber along with the time and date.

Line 3 may show the name of the customer or the service provider and a series of numbers and letters after. This depends on the service provider. In this sample the 10 digits are the phone number of the provider's security service and "OPT4" means to press number 4 on the phone when you reach the automated attendant. Use this if there are any questions or problems with the connection or the call.

Lines 4 an5 are the address of the miniature cell tower and the subscriber. In the event of a "hang up" this address can be used as the location of the caller. At present this is the only time that the address displayed on the ALI screen of a wireless 9-1-1 call can be used in this way. (Figure 21)

Lines 6 through 16 will appear like a wireless call.

Or the screen may look like a VoIP call. It depends on how the service provider chooses to deliver the call. An uninitiated cell phone (one with no active service plan) can use these sites to call 9-1-1. Because the coverage area is so small they will be very close but not necessarily at the location on the ALI screen.

# Wireless over Wi-Fi

In areas where the wireline service has degraded some carriers are implementing a wireless service that looks and acts like traditional wireline but uses wireless technology to provide the service. A device is placed in the customer's home and traditional telephones can be connected to existing wire connections. The customer will hear a "dial tone" when they use the phone.

The connection will be over wireless voice and/or data networks like a cell phone. Carriers may provide 9-1-1 service using wireless methods or VoIP. With the VoIP service the customer will be responsible to enter their name and address to provide proper routing for 9-1-1 service.

Line	1	$\rightarrow$	*VOIP VPC CALL*						
Line	2	$\rightarrow$	631-203-4406 09:30:34 1-24-17						
Line	3	$\rightarrow$	sip:+16312034406@vzims.com						
Line	4	$\rightarrow$	000018 COOPER AVE						
Line	5	$\rightarrow$							
Line	6	$\rightarrow$							
Line	7	$\rightarrow$	CLINTON TWP NJ						
Line	8	$\rightarrow$	+040.642194 -074.880087						
Line	9	$\rightarrow$	UNC: % VOIP						
Line	10	$\rightarrow$							
Line	11	$\rightarrow$	ESRD 908-211-0064 ESN 3539						
Line	12	$\rightarrow$	HUNTERDON CO COMM						
Line	13	$\rightarrow$	CLINTON TWP PD 908 806-7579						
Line	14	$\rightarrow$	ANNANDALE FD 908 806-7969						
Line	15	$\rightarrow$	CLINTON EMS 908 806-7769						
Line	16	$\rightarrow$	LEC VZWWF						

Figure 29 Sample ALI Screen for wireless over Wi-Fi

Note the customer line (3). Instead of the customer or provider name it displays a "Uniform Resource Locator" (.url) indicating a web address. The customer's phone number is incorporated in the web address for routing purposes. It is unknown if this will be the standard information provided by the carrier or if the customer name will be offered.

# **Text to 9-1-1**

In February 2015 OETS was charged with developing a plan to implement Text to 9-1-1 statewide. A working group was formed. Recommendations from NENA, APCO, and the FCC were studied. Reports form PSAPs in other states who are providing Text to 9-1-1 service were reviewed.

Texting to 9-1-1 was intended to be offered in the "next generation 9-1-1". This would include video, audio and MMS messaging. As this is not in the near future it was decided to go for an "interim" solution that would provide SMS texting now without additional equipment or cost to the PSAPs.

SMS does not allow sending pictures, video, recorded messages or special characters. These are considered MMS messages and cannot be used to text 9-1-1 at this time.

The PSAPs were chosen, one for each county initially. Each PSAP had to choose the method that would be used to receive text messages. OETS contacted the FCC to indicate that New Jersey was ready to begin receiving text messages. The wireless carriers were notified. The Text Control Center was chosen. OETS worked with the PSAPs to prepare the necessary paperwork and agreements between all parties concerned.

# Implementation of Text to 9-1-1 Service in New Jersey

The first phase is an interim solution. It is meant to provide some level of service prior to the implementation of the "Next Generation 9-1-1" service. Because of this we are starting with only 1 PSAP in each county. The PSAP will be able to provide EMD service. Text messages will not be transferred to another PSAP. The receiving PSAP will interrogate the sender and if the incident is not within their jurisdiction, relay the information to the proper PSAP/PSDP.

In the First Phase only SMS texts can be used. If the sender tries to send a message that is too long or is sent to more than one recipient, they will receive a "bounce-back" message" from the carrier that this service is not available. More advanced services such as MMS and video will be provided in the "next Generation deployment.

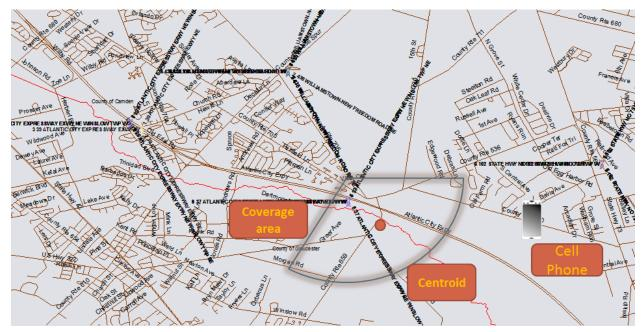


Figure 30: sample map for routing Text to 9-1-1

## **Routing Text to 9-1-1**

Routing the text messages is similar to routing cell phone calls. Depending on the carrier, the text message will be routed based on the centroid of the cell towers coverage area or it may be routed based on the approximate location of the device being used. In each case the location used will be plotted on a map of the state. The shapefiles of each of the 21 counties has been provided and the text will be routed to the PSAP providing service for that county in which the location is mapped.

On the map we see several cell towers. The arc represents the coverage area of one of the antenna on the tower. The dot is the "centroid" that will be used to determine the location of the sender. The cell phone is the sender's actual location. For some carriers this will be the location used for routing.

### **Types of Service**

Text messages can be delivered to the PSAP using the existing 9-1-1 phone circuits or over the internet. Both have been chosen for use in this project.

PSAPs that use the existing 9-1-1 circuits will receive text messages using the same equipment that they currently use for TDD/TTY. When a text is sent to 9-1-1 the Text Control Center will convert the message to baudot code and place a call to the PSAP.

The internet version will deliver the text message to the PSAP on a computer that has logged on to the provider's website. The service does not use the 9-1-1 network nor can it be interfaced with the PSAPs CAD system.

# PSAPs Using TDD/TTY

The TTY/TTD service will ring at the PSAP the same way any other 9-1-1 call does. When the PSAP answers the call they will be presented with the traditional "tones" of a TTY/TTD call. The PSAP telephone equipment will; automatically enable the TTY/TTD function (if this is set by the PSAP) and the conversation will be

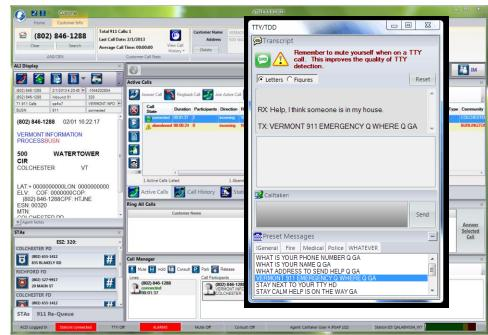


Figure 31: sample Text to 9-1-1 using TDD/TTY over existing 9-1-1 lines

conducted in the same fashion as a TTY/TTD call. The ALI screen will look like a standard wireless ALI screen. It may be Phase I or Phase II. Rebidding is possible to improve location accuracy.

Text to 9-1-1 messages will utilize the existing ALI screen format with some modification. The CALLER and ADDRESS fields will not display the usual information. Some carriers will indicate that this is a text message in the field instead.

```
*WRLS PH2*
                                      *WRLS PH2*
609-610-0676 10:14:06
                        03-22-16
                                      609-610-0676 10:14:06
                                                              03-22-16
Text to TTY call
Text 2 TTY
+040.016198
             -074.817002
                                      +040.016198
                                                   -074.817002
UNC: 0001709
              000왕
                           WPH2
                                      UNC: 0005384
                                                     075%
                                                                   WPH2
ESRD # 609-511-0788
                         ESN 5444
                                      ESRD # 609-511-0788
                                                               ESN 5444
BURLINGTON CO COMM
                                      BURLINGTON CO COMM
F1=NJSP BRDTN 609
                         298-1170
                                      F1=NJSP BRDTN 609
                                                               298-1170
F2=PENNSYLVANIA SP 215
                         493-4011
                                      F2=PENNSYLVANIA SP 215
                                                               493-4011
                         521-2724
F3=PHILADELPHIA PD 215
                                      F3=PHILADELPHIA PD 215
                                                               521-2724
                 LEC ATTMO
                                                        LEC VZW
```

Figure 32: sample ALI screens of Text to 9-1-1 using TDD/TTY on existing 9-1-1 lines

```
ANI 96095114952
CPN 96092838916

Call 951435 Arives On 911-11 May/24/16.12:56:20 ED 96092838916

Call 9551435 Gree Off Coll May/24/16.12:56:20 ED 96092838916

Call 9551435 For 196092838916
Call 9551435 Is Assigned To Coll May/24/16.12:56:23 ED Coll 9551435 Is Assigned To Coll May/24/16.12:56:23 ED Coll 9551435 Is Assigned To Coll 9551435 May/24/16.12:56:27 ED May/24/16.12:56:27 ED May/24/16.13:00:26 ED May/24/16.13:00:26 ED Coll 9551435 May/24/16.13:00:26 ED May/2
```

Figure 33: sample log of Text to 9-1-1 using TDD/TTY on existing 9-1-1 lines

The message will be received at the PSAP as a TDD/TTY call. The carrier will send a message to activate the TDD/TTY in the phone equipment. Once the PSAP responds the text message will be delivered. Additional information such as an approximate location, name of the person stored in the device and type of emergency may be included. This will vary by carrier and device. The latitude and longitude offered in the text message may differ from the latitude and longitude on the ALI screen.

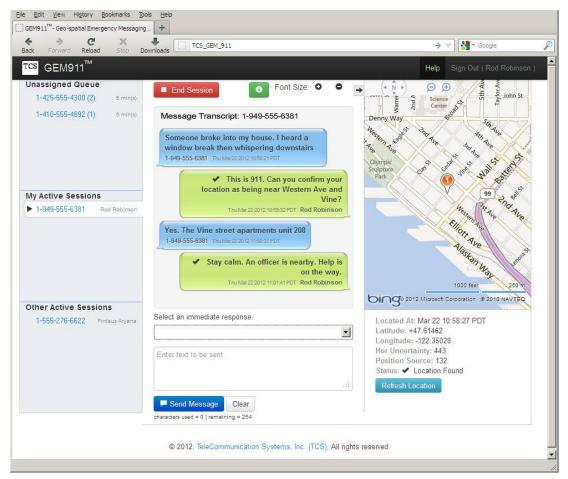


Figure 34: sample Text to 9-1-1 using internet based GEM 911

### **PSAPs Using GEM911**

The GEM911 service is not on the 9-1-1 network. It is available through the internet from the COMTECH TCS web server. It may be placed on a separate workstation or in one of the existing computer workstations at the PSAP. While responding to a text message the calltaker will still be able to receive 9-1-1 calls.

When a text message is received it will appear in the "Unassigned Queue" portion of the screen. When the calltaker selects it the message will appear in the center of the screen. The phone number of the sender will move to the "My Active Sessions" window. Text messages being answered by other calltakers will appear in the "Other Active Sessions" window.

In the center of the screen the calltaker can see the messages sent to the PSAP and the message the calltaker sends. Using the drop down window allows the calltaker to select any of the pre-loaded messages the PSAP has created. Or the calltaker can type their own messages in the box labeled "Enter text to be sent".

The map on the right will display the estimated location of the sender. Pressing the button marked "Refresh Location" allows the calltaker to update the sender's location. If they are in motion the screen will display the new location along with any previous ones.

# **Next Generation 9-1-1**

Although 9-1-1 service has evolved greatly over the years, many forms of communication in use today cannot be accommodated by the current 9-1-1 systems. For this reason much work is being done to prepare for an IP based 9-1-1 network. Such a network would allow persons to contact PSAPs through text messages, instant messaging and would permit pictures or other media to be delivered to the 9-1-1 centers. Organizations such as the National Emergency Number Association (NENA) and the Association of Public-Safety Communications Officials (APCO) continuously work to ensure that 9-1-1 systems keep pace with the communications technologies in use by the public.

# **Glossary of Basic Telecommunications Terms and Acronyms**

ABANDONED CALL A call placed to 9-1-1 in which the caller disconnects

before the call can be answered by the PSAP.

ACD Automatic Call Distributor. Equipment that

distributes incoming calls to the available PSAP or PSDP personnel in the order the calls are received or holds the call until a call taker becomes available. The

calls are routed to the least busy call taker.

ALI Automatic Location Identification. The automatic

display at the PSAP or PSDP of the caller's telephone number, address for the telephone and supplementary

information.

ALS Advanced Life Support. Service provided by special

teams which may be composed of Paramedics,

Nurses, Doctors, and EMTs. These teams respond to the most serious, life threatening medical emergencies and are able to administer medication, defibrillation,

and airway management.

ALTERNATE ROUTING

The capability of automatically rerouting 9-1-1 calls to

designated alternate locations if all 9-1-1 trunks are busy or out of service. This capability may be activated upon request when 9-1-1 equipment fails or

the PSAP itself is disabled.

ANI Automatic Number Identification. The automatic

display at the PSAP or PSDP of the caller's telephone

number.

ANSWERING POSITION An appropriately equipped location within a PSAP

that is used to receive incoming 9-1-1 calls.

BASIC 9-1-1 An emergency telephone number system using the

digits "9-1-1" for access and routing all such calls from a central office to a single 9-1-1 answering

point. No ANI or ALI features.

**BLIND TRANSFER** 

A procedure in which the call taker fails to advise the caller of the transfer and/or fails to remain on the line to ensure an appropriate transfer has been completed. This procedure is statutorily prohibited for 9-1-1 calls in a New Jersey PSAP.

**BLS** 

Basic Life Support. Service provided by EMTs which includes such care as CPR, Extrication, and wound care. Cannot administer medications.

CAD

Computer Aided Dispatch. A computer based system designed to increase the efficiency and accuracy of Public Safety call handling and dispatching. This aid may range from a simple display of pertinent information on a screen, up to the actual selection and notification of field units by the computer. 9-1-1 systems may be interfaced with CAD systems.

CAD INTERFACE

The means of automatically inserting the ALI data into a Computer Aided Dispatch (CAD) system, as opposed to manually entering the information.

CALL CONFERENCING

A procedure by which the caller is transferred from a PSAP to another PSAP, PSDP, or other location, and in which the call taker remains on the line to obtain or relay additional information.

CALLED PARTY HOLD

The capability to maintain control of an incoming 9-1-1 call by a PSAP Telecommunicator for tracing or confirmation of an emergency even if the caller hangs up.

CALL RELAY

Call handling procedure whereby pertinent information is copied by the PSAP call taker, who then forwards the information to the appropriate action agency.

CALL REFERRAL

Call handling procedure in which a call is disposed of by providing the caller the appropriate number to call other than 9-1-1.

CALL TRANSFER

A call handling procedure in which a caller is transferred from a PSAP to another PSAP, PSDP, or other location, and in which the call taker has no need for additional information and therefore disconnects once the transfer has been completed.

CLASS OF SERVICE

A service order code designation of the telephone service features to which business and residential customers subscribe (i.e., business, residential, coin, PBX). This information appears on line nine on the ALI screen information.

**CLEC** 

Certified Local Exchange Carrier. A telephone company providing local telephone service.

CO

Central Office. Telephone company facility that houses the switching and trunking equipment serving telephones in a defined area. A central office may handle one or more telephone exchanges. Also referred to as an End Office.

**CONFERENCING** 

Allowing multiple parties to talk to each other simultaneously on the same line.

**CPE** 

Customer Premise Equipment. Equipment located at the customer's (PSAP or PSDP) location.

CROSS TANDEM TRANSFER

The capability of transferring a call over the 9-1-1 network from a PSAP served by one tandem office to another PSAP served by a different tandem office.

CUSTOMER CARE CENTER

(CC) The Verizon Agency that serves as a central point for all PSAP trouble reports via the toll free number 800-773-7911. The CC is also responsible for continuously monitoring (and repair when needed) of the 9-1-1 Network tandem switches. (Formerly the 9-1-1 Control Center)

**CUTOVER** 

The activation of a new telephone call processing or switching system.

**DATA BASE** 

The pre-recorded information that describes a collection of items. In the 9-1-1 environment, these items are the telephone numbers, address information and routing information.

**DEFAULT ROUTING** 

The capability to route a 9-1-1 call to a designated (default) PSAP when the incoming 9-1-1 cannot be selectively routed due to an ANI failure, garbled digits, or other cause.

DIAL TONE FIRST

The provision of dial tone to enable a caller to originate and complete 9-1-1 calls from public telephones without inserting a coin or any other device, such as a credit card. Also referred to as "coin free dialing".

DIRECT DISPATCH

An operational method in which the 9-1-1 call answering and Public Safety dispatching is done by the personnel at the PSAP.

DIVERSE ROUTING

The practice of routing calls through different circuit paths in order to prevent total loss of the 9-1-1 system in the event an individual circuit is disabled.

DMC

**D**atabase **M**anagement **C**enter. (Formerly known as ENAC, **E**mergency **N**umber **A**dministration **C**enter.) The Verizon agency which is responsible for maintaining the ALI database.

EMERGENCY CALL

A call routed to a PSAP or PSDP reporting an incident which is either in progress or had just occurred, and which requires an immediate response from one or more Public Safety entities.

**EMS** 

Emergency Medical Services. Those personnel involved in any aspect of the provision of emergency medical care. This includes, but is not limited to, Emergency Medical Dispatchers (EMD), First Responders, Basic Life Support(BLS), Advanced Life Support (ALS), and Aeromedical Response teams

END OFFICE

See CO (Central Office)

ENHANCED 9-1-1

The emergency telephone number system using the digits 9-1-1 for access to a PSAP. Among the enhancements included are provision of ANI, ALI, and selective routing of calls to the appropriate PSAP. Also referred to as "E 9-1-1" or "9-1-1 E."

**ESN** 

Emergency Service Number. A four digit number assigned to an Emergency Service Zone (ESZ). The 9-1-1 computer associates the ESN with the address a call is received from and routes the call to the appropriate PSAP. This information appears on line 11 on the ALI display. For cellular calls this number indicates the specific cell site where the call was first received.

ESZ Emergency Service Zone. A geographical area having

a unique combination of police, fire and medical emergency response agencies. Also see ESN.

ETNS Emergency Telephone Number System. Any system

designed to give area citizens access to emergency

response agencies via the telephone.

EXCHANGE A defined telephone service area, identified by the

three number prefix (the first three numbers of a telephone number following the area code). Also

referred to as NXX.

FIXED TRANSFER A feature that allows a PSAP to perform a single

button transfer of an established 9-1-1 call to a predetermined location. These transfers do not change based on the ESN from which the call originated. The standard fixed transfers on the New Jersey 9-1-1 network include: Medevac, Poison Control, TTY, Redundant Call message, and Non-

emergency Call message.

FORCED DISCONNECT This feature allows the PSAP personnel to disconnect

a 9-1-1 call to prevent jamming of incoming lines.

FX Foreign Exchange (line). The ANI telephone

number is located in an area not within the

boundaries of the local 9-1-1 service area, but it draws

service from a CO within the 9-1-1 service area.

IDLE CIRCUIT TONE

An audible tone generated when the caller hangs up

before the PSAP answers. This feature enables the PSAP personnel to distinguish between calls that have been abandoned before being answered and calls where the calling party is connected but unable to

speak.

INTERCONNECT The connection of the operating telephone company's

equipment with the equipment of another vendor. Also a generic term used to refer to another vendor.

Also a generic term used to refer to another vendor.

INTERLOCAL SERVICES An agreement among government jurisdictions or AGREEMENT privately owned systems within a specified area to

privately owned systems within a specified area to share 9-1-1 system costs, maintenance responsibilities,

and other considerations.

LEC Local Exchange Carrier. A telephone company that

provides local telephone service.

LOGGING RECORDER

A device that electronically records all voice communications and transactions on the 9-1-1 lines at PSAPs and PSDPs. A logging recorder operates on a continuous or controlled basis, documents time and date information for the transactions recorded and is primarily for archival purposes.

MANUAL TRANSFER

A feature that allows a PSAP to transfer an established 9-1-1 call by manually dialing a 3-digit speed dial function, or a 7-digit or a 1+10-digit public network number.

**MSAG** 

Master Street Address Guide. The MSAG contains all valid streets in the enhanced 9-1-1 service area. It includes low/high house numbers (address ranges), community name and ESN assignments.

NXX

The first three digits of a local telephone number that uniquely identifies the central office switching location within its area code. Also referred to as "NNX."

ONE BUTTON TRANSFER

The ability to conference another public safety agency onto a 9-1-1 call by pressing one button. Designed for Enhanced 9-1-1 systems, it requires Automatic Number Identification service.

P.01 GRADE OF SERVICE

A grade of emergency telephone service in which no more than one call in 100 attempts will be blocked during the average busiest hour.

**PANI** 

Pseudo Automatic Number Identification. These numbers have several applications. They are assigned to a cell site sector to be used for routing a cellular 9-1-1 call to a PSAP. They are also used for 9-1-1 network access from outside the State of New Jersey by out-of-state telephone operators, remote motorist aid centers.

PBX

**Private Branch Exchange.** (Also known as Private Switch, PS) A private telephone system with a switch and many stations that are not individually identifiable to the telephone company's switching network and as a result, the individual station number and location information will not be displayed by the PSAP ANI or ALI equipment.

PILOT NUMBER

A telephone customer's main account number, lead number, listed number, or billing number.

PRIVATE SAFETY AGENCY

Any entity, except a municipality or Public Safety agency, that provides emergency medical, firefighting, or other emergency services.

PS

**P**rivate **S**witch. See PBX

**PSAP** 

**P**ublic **S**afety **A**nswering **P**oint. A facility equipped and staffed to receive 9-1-1 calls.

PSAP PERSONNEL

Persons responsible for answering incoming 9-1-1 calls at a PSAP, determining the action to be taken, and executing the PSAP's procedures in the disposition of such calls. Also referred to as Calltakers, Communications Officers (or Operators), Dispatchers, Public Safety Telecommunicators, or PSAP Attendants.

**PSDP** 

**P**ublic **S**afety **D**ispatch **P**oint. A location that provides dispatch services for one or more public safety agencies.

PST

**P**ublic **S**afety **T**elecommunicator. A person who works as a call taker or dispatcher in an emergency communications PSAP or PSDP.

**PSTN** 

**P**ublic **S**witched **T**elephone **N**etwork. The totality of equipment, lines and controls assembled to establish communication paths between calling and called parties.

PUBLIC SAFETY AGENCY

A functional division of a public agency that provides fire fighting, police, EMS, emergency management or other emergency service.

REDUNDANT CALL

A call from a person reporting an incident which has already been received and who has no additional information to provide.

SELECTIVE TRANSFER

A feature that allows an established 9-1-1 call to be selectively transferred by the 9-1-1 tandem office from the PSAP to the correct PSDP associated with the caller's associated ANI without the PSAP personnel having to determine and manually dial the digits for the correct destination. The 9-1-1 tandem office uses the ANI/ESN data from the initial routing

of the call to reroute the call to the correct secondary

agency.

SINGLE-STAGE A dispatch system where the call-taker and dispatcher

responsibilities are handled by a single

telecommunicator. Also referred to as "one-stage dispatch system" or "direct dispatch system."

SMS TEXT MESSAGE SMS (short message service) is a basic form of

texting. It is limited to 160 characters.

SPEED CALL NUMBER A two-digit number prefixed with an asterisk (\*), used

to transfer a call to a location not on a preset routing

button. Also called "Speed dial number."

SWITCH PROTECTION A feature that makes it possible to reactivate 9-1-1

service despite a catastrophic failure of a single 9-1-1

tandem.

THOUSANDS NUMBER GROUP

The last four digits of a telephone number. Also

known as "line number".

TRANSFER LOCATION The location to which a 9-1-1 caller is transferred

when the service needed is not supplied at the PSAP.

TTY Teletypewriter. A telecommunications device for the

hearing and/or speech impaired. Formerly referred

to as TDD.

TWO-STAGE A dispatch system in which the call-taker and

DISPATCH SYSTEM dispatcher functions are

separated and are handled by several

telecommunicators.

UPS Uninterruptible Power Supply. Equipment with the

capability of providing a continuous source of power without regard to interruption or loss of commercial

power.

VoIP Voice over Internet Protocol. A technology that

enables voice messages to be sent through the Internet. Also may be referred to as: IP telephony, Internet telephony, Voice over Broadband (VoBB),

broadband telephony or broadband phone.

# **ALI Screen Warning Messages**

#### Wire Line ALI Screen Warning Messages

#### **\*OUTGOING LINE ONLY\***

This message cautions the call taker that the call is being received from an out-going only line. The call taker is alerted to the fact that the calling party cannot be reached by dialing the number indicated in the ANI field. If appropriate the call taker should obtain the call bake number from the caller or utilize the pilot number listed on line 11 of the ALI screen.

#### \*OFF PREMISE EXTENSION\*

This message alerts the call taker that the calling party is using a telephone that has off premise extension service. This is a service in which the telephone recieves dialtone from a Private Branch Exchange (PBX) or Private Switch (PS) at a remote location. The call taker is made aware that erroneous ALI information may be displayed. The address information displayed may indicate the location from which the dial tone is being delivered and not the physical location of the telephone set. The caller may even be in a neighboring municipality, county or state. When this message is received, it is essential that the calling party's location and the location of the event be verified. Additionally, if the caller is in a different jurisdiction than the location displayed, the call-taker must ensure that appropriate transfers take place. The fixed transfer keys for the displayed agency may not be the correct response agencies because the call crossed jurisdictional boundaries.

#### \* PAY PHONE\*

This message cautions the call-taker that the caller is using a coin-operated telephone. Coin operated telephones may also display caution messages "\* COIN PHONE\*" or "\*OUTGOING LINE ONLY\*". This message alerts the call-taker that the original calling-party may not answer if there is a necessity to call them back. On some pay phones incoming calls are blocked preventing the call-taker from reinitiating the call if the calling party disconnects. When this message is received, there is a possibility that the event is not at the location displayed. The calling party may have traveled some distance before finding a telephone. Despite the fact that many false alarms may be received from public pay phones, the call-taker must process each call according to the PSAP agency's operating procedure. Additionally, it may be necessary to help the caller identify the actual location of the event if the person is unfamiliar with the area.

#### \* COMMUNITY CENTREX\*

This message cautions the call-taker that the caller has a residential type Centrex of service. This message alerts the call-taker that the ALI displayed may not indicate specific location information such as building or apartment numbers due to the manner of installation. When this message is received, it is essential that the call-taker question the caller for full location details required for a timely response.

#### \* PBX CALL\*

This message cautions the call-taker that the caller is using a Private Branch Exchange (PBX) telephone switch service. This message alerts the call-taker that the ALI displayed may reflect only the location of the calling party's main telephone equipment but not the specific location of the telephone unit being used. Additionally the pilot number displayed is not necessarily the number where the person may be directly reached and the ANI information indicates only the outgoing trunk used and not the callback number. When this message is received, the call-taker must not only

verify the actual location information but also the telephone number to be used should it be necessary to call the person back.

#### \* FOREIGN EXCHANGE\*

This message cautions the call-taker that the caller is using a foreign exchange (FX) service. FX service is when a customer is served by one central office, but receives dial tone from another central office. Intrastate FX 9-1-1 calls will be routed to the correct PSAP. Interstate FX service involves a customer who is physically in another state but receives dial tone from a New Jersey central office. Caution must be used when handling FX calls since they may have originated anywhere in the world. This message alerts the call-taker that the telephone number displayed may be unusual to the PSAP coverage area. When this message is received, the call-taker should be aware that an assumption should not be made that the caller's ANI is incorrect because the area code or exchange is "foreign" to the PSAP.

#### \* POSSIBLE TTY CALLER \*

This message cautions the call-taker that the caller may be using a text telephone device. This message alerts the call-taker that the call may need to be connected to the PSAP's TTY. When this message is received and the line is silent or the call-taker hears electronic tones, it may indicate the calling-party is communicating using a text telephone device. This message will only be displayed if the TTY user has registered with their telephone company as having this type of service. Not all users register, therefore, absence of this message is not a guarantee the call is not from a text telephone user. Additionally, other persons who are not text telephone users may use the same telephone unit so it cannot be assumed that because the message is displayed the calling-party is hearing or speech impaired.

## \* 3RD PARTY CONFERENCE\*

This message cautions the call-taker that a caller is being transferred from an agency located outside of New Jersey. This may be a conference call involving an operator at a location where emergency signals are received, or it might involve a nurse at a telephone medical triage station, finally, the call could be from an out-of-state telephone operator. Information on the ALI screen will not reflect the caller's location rather it will show the pseudo ANI used to access the PSAP from outside the physical jurisdictional boundaries for that PSAP. All pseudo ANI numbers have been assigned a 908 area code and the exchange number 250; the line number (the last four digits of the telephone number) is unique for each municipality.

#### \* MOVE IN PROGRESS\*

This message is placed on a customer record when the customer requests duplicate service while moving from one residence or business to another. The information on the ALI screen will list the new address even if the call is made from the original location.

#### Wireless ALI Screen Warning Messages

#### \*WRLS PH2 NO POSITION SOURCE\*

The position source is an internal network indicator that specifies the type of positioning system used to determine the call location. When this caution message is received, the latitude and longitude displayed are for the caller's location but the system is unable to assign uncertainty or confidence values to the location data. On line 9, the class of service will display WPH2

### \*WRLS PH2 NO MPC RESPONSE\*

If a failure occurs in the Mobile Positioning Center (MPC), the latitude and longitude will be for the cell tower, not the caller's location. The uncertainty and confidence fields will remain blank and the class of service will be WPH 1.

#### \*WRLS PH2 MPC LINK DOWN\*

No coordinates will be available for the caller's location, the latitude and longitude listed will be for the cell site. The uncertainty and confidence fields will remain blank and the class of service will be WPH 1.

#### \*WRLS PH2 LAT/LONG NOT AVAIL\*

If a failure or delay occurs in the information flow from the positioning equipment to the MPC, the call will arrive with Phase 1 information – the coordinates are for the cell site, not the caller. The uncertainty and confidence fields will remain blank and the class of service will be WPH 1. This is the most commonly seen caution message because the voice segment of the call processing is often delivered to the PSAP more quickly than the data elements.

#### **VolP ALI Screen Warning Messages**

#### **\*VOIP VPC TIMEOUT-REBID\***

If a failure occurs in the VOIP Positioning Center (VPC), and no location information is returned within a set amount of time after the PSAP answers the call the ALI screen will display this error mesage. Initiate a "rebid" to query the VPC for the correct information.

#### **\*VOIP VPC LINK DOWN\***

If the network is unable to send the request for ALI information to the VPC due to the connect being lost it will return only the ESQK and the message "RECORD NOT FOUND".

#### **\*VOIP VPC ERROR-REBID\***

If a failure occurs in the VOIP Positioning Center (VPC), other than "TIMEOUT" or "LINK DOWN", no location address is returned when the PSAP answers the call. Initiate a "rebid" to query the VPC for the correct information.

### **\*VOIP NO VPC\***

Received from a "static" VoIP provider when there is no connection to a VPC.

# **Attachment 1**

# **New Jersey PSAP Inquiry Form and Instructions**

# New Jersey 9-1-1 PSAP Inquiry Form

Instructions for completing New Jersey 9-1-1 PSAP Inquiry Forms:

Top Portion of form: PSAP and Call Information:

Call Date: Enter the date the call occurred
Call Time: Enter the time the call occurred

LEC ID: Enter the appropriate local exchange carrier ID

Test / Actual Call: Check whether the call was a test call or an actual 9-1-1 call

**\*PSAP Name:** Enter the name of the PSAP agency

\*PSAP #: Enter the three digit PSAP number \*County: Enter the appropriate county name

\*PSAP Tel #: Enter the PSAP's call back telephone number

\*PSAP Fax #: Enter the PSAP's fax number

PSAP Tkt.#: Enter the PSAP tracking number for the call in question
Operator #: Enter the operator number for the person processing the form

Reported Telephone #: Enter the telephone number of the customer

CF #: Enter the call forwarding number (if applicable)

\* These items should be pre-filled on the master copy, then reproduce master as needed.

**Section 1:** Enter data as exactly as it is displayed on the ALI monitor. If a print screen copy is available, attach it to the form over section 1 prior to faxing to the LEC.

**Section 2:** Enter only data to be corrected. For Example, if the street number appears in Section 1 as "0" Main St. and the customer reports the correct street number is "100" only the Street # field should be completed.

Please note, for the Street # and Street Name fields box numbers or cross streets are not acceptable.

**Telco Action:** The customer's telephone company will use this section to document resolution of the

discrepancy.

Findings Per: To note source of information for resolution, tax office, customer, or other.

Order #: Enter order number for resolution actions
Database updated: Enter an "X" if database records were updated

No trouble found: Enter an "X" when database records were not updated.

Enter corrected data: Enter correct data as per investigation findings.

ESN #: Enter correct ESN when the ESN is affected.

Remarks: For telephone company to enter remarks, messages, or processing notes Tele Co Tracking #: For telephone company to enter a tracking number for the discrepancy

Closed Date: Enter the date the discrepancy was resolved.

Initials: Enter initials or ID of person providing the information

**Signature Authorizing ESN / Agency Change:** The entry of a signature authorizes the update of the ESN / Agency data for streets that contain <u>assigned</u> street numbers. NOTE: a default ESN will be applied for <u>unnumbered</u> streets. For a change from a default ESN to an assigned ESN, due to new street number range assignment, this form should be forwarded to the affected municipality's 9-1-1 coordinator for a map and MSAG update.

# **PSAP Inquiry Form Processing**

When database errors are encountered, the PSAP is responsible for completing a PSAP inquiry form and forwarding it to the correct local exchange carrier (LEC). Additional carriers are in the process of establishing 9-1-1 interconnections. Check the OETS website for updated information on LECs providing service in New Jersey. (www.nj.gov/911)

Call Date:		Call Ti	me:	LEC ID:			Test Call	Actual Call	
PSAP Name:				PSAP #:			County:		
PSAP Tel.#	PSA	P Fax#		PSAP Tkt#			Operator #		
Reported Telep	hone #	<b>'</b>		CF#	[	]			
SECTIO	N 1: Enter data exact	ly as displa	yed on ALI Mon	itor or attach pr	int sc	reen copy			
Caution Msg:				Name:					
Street #			Street Name:						
Locality				Unit#	FIr#		Class Service	:	
Municipality				Bldg ID					
Pilot #				ESN#					
PSAP ID				Tel # [ ]					
Police				Tel # [ ]					
Fire				Tel # [ ]					
EMS				Tel # [ ]					
SECTION 2	: Enter only data that	is to be cor	rected, leave un	naffected fields	blank				
Caution Msg:		·		Name:					
Street #			Street Name:		l				
Locality				Unit#	Flr#		Class Service	:	
Municipality				Bldg ID					
Pilot #				ESN#					
PSAP ID				Tel # [ ]	l				
Police				Tel# [ ]					
Fire				Tel# [ ]					
EMS			Tel# [ ]						
T Findings tax ofc	cust other		Order #		Data	base Update	ed No troub	le found	
E Enter Corrected Data	1				l	· · · · · ·			
L									
С									
0									
ESN#				Remarks					
A					1		<u> </u>		
С									
Т									
1									
0									
N Telephone Co Tracking #:				Date Closed			Initials		
Signature Authorizing ESN / Agency Change:									

# **Attachment 2**

#### **SAMPLE ALI SCREENS**

```
856-858-7626 11:43:12 02-08-06
FLANAGAN ROBERT
000210
            CRYSTAL LAKE
       AVE
            W
HADDON TWP
                             NJ
APT
           262-A FLR
                            RESD
PILOT # 856-858-7626
                       ESN 1387
CAMDEN COUNTY COMM CENTER
HADDON TWP PD
                    856-783-4900
WESTMONT FD
                    856-783-4444
WESTMONT EMS
                    856-783-4444
                     LEC CAVLR
```

Figure 35: Sample wireline phone service

```
*WRLS PH1*
609-789-2345 09:20:34 02-08-05
VERIZON WIRELESS
8800000008
                 DENNISVILLE
                    RD
                             ΝE
RADIUS 05 MILES
MIDDLE TWP
                              XX
+039.073200
             -074.492600
UNC:
                            WPH1
ESRD # 609-511-4000
                        ESN 5404
NJSP OUD-SOUTH COMM 4
F1=GS PKY BASS RVR 609
                        295-2031
F2=MIDDLE TWP PSAP 609
                        465-8700
                        886-2711
F3=LOWER TWP PSAP 609
                     LEC VRZWL
```

Figure 38: Wireless service showing Phase I information.

```
*CAUTION* PBX CALL
856-768-7626 19:10:12 02-08-06
CAMDEN COUNTY VO TECH SCHOOL
           BERLIN-CROSSKEYS
001400
               ROAD
GLOUCESTER TWP
                             NJ
                 FLR
                           BPBX
PILOT # 856-768-7600
                       ESN 0182
GLOUCESTER TWP POLICE
                    856-227-1900
GLOUSTR TWP PD
ERIAL FD
                    856-783-4444
                    856-783-4444
ERIAL EMS
                     LEC CNGLR
```

Figure 36: Sample from a PBX phone over wireline service. Displays only the main address of the customer not the actual location. Caller may be in another building in another location other than the one shown. Business VoIP service may work the same if not properly set UP.

```
*WRLS PH2*
609-789-2345 09:21:14 02-08-05
VERIZON WIRELESS
000000088
                  DENNISVILLE
                     RD
                               ŅΕ
RADIUS 05 MILES
MIDDLE TWP
                                XX
+039.103440 -074.802620
UNC: 0000150 90%
                            +00000
                              WPH2
ESRD # 609-511-4000
                          ESN 5404
NJSP OUD-SOUTH COMM 4
F1=GS PKY BASS RVR 609
                          295-2031
F2=MIDDLE TWP PSAP 609
                          465-8700
F3=LOWER TWP PSAP 609
                          886-2711
                      LEC VRZWL
```

Figure 37: Wireless service showing Phase I information.

```
*WRLS PH2* LAT/LONG NOT AVAILABLE
609-783-4216 19:14:04 02-12-06
AT&T WIRELESS
0000000655
                 ABSECON
                        BLVD SE
RADIUS 04 MILES
ATLANTIC CITY
                              XX
+039.371060 -074.430250
                            WPH1
ESRD # 609-511-6545
                        ESN 5935
ATLANTIC CITY PD
F1=EGG HRBR CITY 609
                        235-1000
F2=PLEASANTVIL 609
                        933-0555
F3=AC EXPRESSWAY
                        969-3128
                 609
                    LEC ATT
```

Figure 40: Wireless service showing Phase I information.

```
*CAUTION* 3 PARTY CONFERENCE
908-250-4699 09:22:34 12-08-07
  PARTY CONFERENCE
        UNKNOWN ADDRESS
0000000
UPPER DEERFIELD
                             NJ
PILOT # 908-250-4699
                        ESN 1792
CUMBERLAND COUNTY COMM
NJSP BRIDGETON
                       235-1000
                  856
UD TWP FIRE 3
                   856
                       933-0555
UD TWP EMS
                       969-3128
                   856
```

Figure 42: Call being transferred into the New Jersey 9-1-1 network from outside of the state.

```
*VOIP VPC CALL*
856-342-3426 08:25:34 03-26-06
TAYLOR STEPHEN
000000017 в
                  WILLOW
                    WK
CAMDEN CITY
                              NΤ
+039.910871
             -075.110794
UNC:0000100
             95%
                            VOIP
ESRD # 856-211-1000
                        ESN 1377
CAMDEN CITY PD
CAMDEN CITY PD 856
                        757-7400
CAMDEN CITY FD 856
                        757-7400
CAMDEN CITY EMS 856
                        783-4444
                     LEC INTRA
```

Figure 44: VoIP call to 9-1-1

```
*WRLS PH2 MPC LINK DOWN*
908-789-2345 03:12:55 05-14-07
VERIZON WIRELESS
0000000296
               MIDLAND
                   AVE
                            NΕ
RADIUS 01 MILE
SADDLEBROOK TWP
                              ХX
+040.887636 -074.101817
                            WPH1
ESRD # 732-511-3282
                        ESN 5902
BRGN CO-SDL BRK 201
F1=SDLE BRK PD 201
                        235-1000
F2=NJSP PKWY
                973
                         933-0555
F3=NJSP TOTOWA
                        969-3128
                973
                     LEC VRZWL
```

Figure 39: Wireless service showing Phase I information.

```
*VOIP VPC CALL*
866-866-5006 08:24:34 11-26-08
ONSTAR CALL CENTER
0000000
ELIZABETH
                             NJ
+040.663633 -074.20611
UNC:0000100
             95%
                           VOTP
ESRD # 732-211-3282
                       ESN 0115
ELIZABETH POLICE
ELIZABETH POLICE
                  908
                       558-2083
ELIZABETH FIRE
                  908
                       558-2083
ELIZABETH AMBLSVC 908
                      558-2083
                    LEC TCS
```

Figure 41: Call transferred into the New Jersey 9-1-1 network by OnStar using VoIP.

```
*VOIP VPC TIMEOUT-REBID*
856-211-1000 08:25:10 03-26-08
VONTAGE
000000001
               VOIP
                       ST
CAMDEN CITY
                               NΤ
VOIP SHELL RECORD
UNC:
                            VOIP
                        ESN 1377
ESRD # 856-211-1000
CAMDEN CITY PD
CAMDEN CITY PD 856
                       757-7400
CAMDEN CITY FD 856
                       757-7400
CAMDEN CITY EMS 856
                       783-4444
                     LEC INTRA
```

Figure 43: VoIP call requiring "rebid" to obtain address and customer information.

```
*WRLS PH2 LAT/LONG NOT AVAIL*
609-801-2345 09:21:14 02-08-14
ANGELO A RANOLDI
            SHEFFIELD PL
000050
SOUTHAMPTON TWP
                              N.T
+039.896894 -074.705958
UNC:
                જ
                            WPH1
ESRD # 609-511-1630
                        ESN 1117
BURLINGTON CO COMM
F1=NJSP BRDTN 609
                        298-1170
F2=PENNSYLVANIA SP 215
                       493-4011
F3=PHILADELPHIA PD 215 521-2724
                    LEC VZTHN
```

Figure 47: Wireless service using a Verizon network extender. A cell phone connects to a device in the residence and the 9-1-1 is sent over the internet to the PSAP.

```
*WRLS PH2*
609-610-0676 10:30:46 03-22-16
Text to TTY call
Text 2 TTY
+040.032324 -074.857922
UNC: 0001709 000%
                              WPH2
ESRD # 609-511-0790
                          ESN 5444
BURLINGTON CO COMM
F1=NJSP BRDTN 609
                          298-1170
F2=PENNSYLVANIA SP 215
                          493-4011
                         521-2724
F3=PHILADELPHIA PD 215
                     LEC SPPCS
```

Figure 48: Text to 9-1-1 sent to a PSAP using TDD/TTY for receiving text messages.

```
*VOIP VPC CALL*
609-610-0676 10:28:34 04-26-16
MARS, CHARLES-MOBILE RAPIDSOS
              ACADEMY
0000001
                          DR
RSOS CARCRASH ACC 20M
WESTHAMPTON TWP
                             N.T
+040.016338 -074.816186
UNC:
                           VOIP
                જ
ESRD # 609-211-4265
                       ESN 1112
BURLINGTON CO COMM
WESTHAMPTON TWP PD 609 267-8300
BURL CO FIRE DISP 609 267-8300
BURL CO EMS DISP 609
                      267-8300
                    LEC BAND
```

Figure 49: Wireless call to 9-1-1 made using "SOS 911 HAVEN" app.

```
*WRLS PH2*
609-437-9008 23:13:11 12-25-11
FIXED ATTMO 8006356840 OPT4
            LINDEN
002367
                AVE
WATERFORD TWP
                            ŊJ
+039.771838 -074.851956
UNC:0000109
                090%
                            WPH2
ESRD # 856-511-6723
                        ESN 5445
CAMDEN CO COMMUNICATIONS 856
F1=NJSP TURNPIK 609
                        298-1170
F2=PENNSYLVANIA SP 215
                        493-4011
F3=PHILADELPHIA PD 215 521-2724
                    LEC ATTMO
```

Figure 46: Wireless service using an AT&T Micro Cell. A cell phone connects to the device in the residence and the 9-1-1 is sent over the internet to the PSAP.

```
*WRLS PH 2 LAT/LONG NOT AVAIL*
609-610-0676 10:30:46 03-22-16

+040.012851 -074.805436

UNC: 0000872 100% WPH1

ESRD # 609-511-0790 ESN 5444

BURLINGTON CO COMM
F1=NJSP BRDTN 609 298-1170
F2=PENNSYLVANIA SP 215 493-4011
F3=PHILADELPHIA PD 215 521-2724

LEC TMOB
```

Figure 45: Text to 9-1-1 sent to a PSAP using TDD/TTY for receiving text messages.